

Disclaimer

This presentation contains forward-looking statements which involve risks and uncertainty factors. These statements are not based on historical facts but relate to the Company's future activities and performance. They include statements about future strategies and anticipated benefits of these strategies.

These statements are subject to risks and uncertainties. Actual results may differ substantially from those stated in any forward-looking statement. This is due to a number of factors, including the possibility that Orion may decide not to implement these strategies and the possibility that the anticipated benefits of implemented strategies are not achieved. Orion assumes no obligation to update or revise any information included in this presentation.



Content

- 1) Orion in brief
- 2) Research & development
- 3) Financial review 1/1/-30/6/2017
- 4) Outlook and financials
- 5) Business units
- 6) 100 years of Orion







Orion today - year 2016 in figures





Personnel 3,469



R&D investments **118 MEUR**



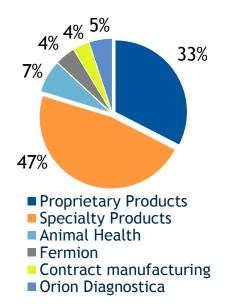
6 production sites in **Finland**



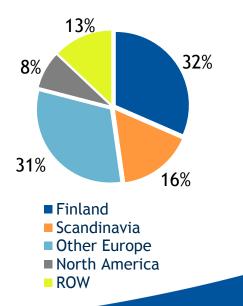
5

Own sales unit in 26 European countries

Sales split by business



Sales split by market area

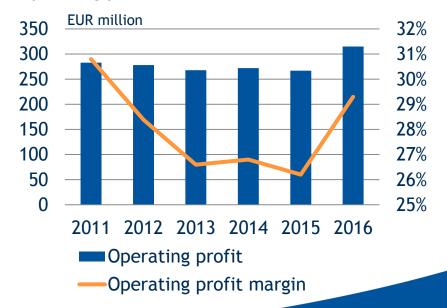




Steady development despite patent expiries

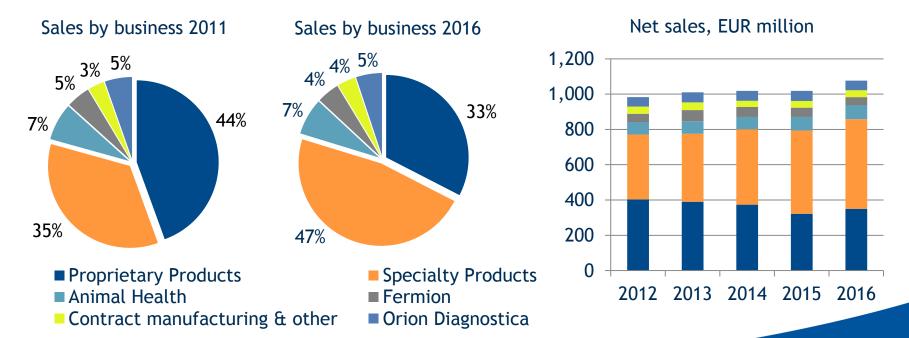


Operating profit





Orion's product mix has changed





Our businesses



Proprietary Products

In-house developed drugs and other drugs with valid product protection



Specialty Products

Generic prescription drugs, OTC and non-medicinal products



Animal Health

Medicine and well-being products for animals



Fermion

Active pharmaceutical ingredients (APIs)



Contract Manufacturing

Production for other pharmaceutical companies



Orion Diagnostica

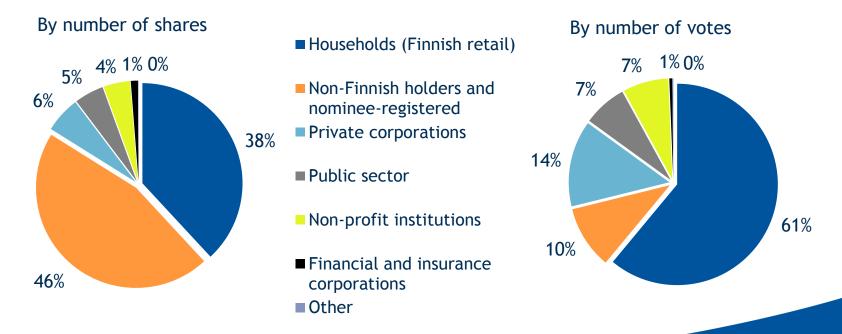
Diagnostic tests and test solutions



Ageing population	Advancements in science		's strate on to bu		-being	
Cost burden in healthcare	Launching innovative and cost-effective pharmaceuticals and treatment methods for patients		Working together for our customers		Succeeding Together!	
Increased personal responsibility for health	Continuously improving our performance in sustainability	Growing faster than the market		Quality and safety	Productivity and flexibility	Strengthening our position in Europe
	Strong development of profitability is a target		Partnerships	Competitive product portfolio		
Megatr	ends	Stra	tegic targets		Top Supply Chain	The best R&D
Focus a	areas	Stra	tegic developme	nt projects		



Orion has ~50,000 shareholders (June 30, 2017)









Focus areas of Orion's R&D

Proprietary Products



- CNS
- Oncology
- Respiratory (Easyhaler® product family)

Animal Health



Orion utilises the R&D of proprietary products to develop new medicines for animals.

Fermion



- APIs to Orion's proprietary products
- Generic APIs
- Contract development for pharmaceutical companies

Orion Diagnostica



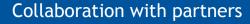
- QuikRead test system
- GenRead test system



Together we can achieve more in R&D

Late stage Research Early development development Candidate Phase I Target Hit to Lead Lead Phase II Phase III identification generation optimisation selection, and validation preclinical development 8-24 mo 12-24 mo 18-36 mo 12-24 mo 12-14 mo 12-36 mo 18-48 mo

Collaboration with partners















Key clinical pharmaceutical development projects

Project	Indication	PHASE		Ξ	Registration	
Easyhaler® salmeterol-fluticasone	Asthma, COPD	Bioequivalence study			Registration	
Darolutamide (ODM-201) 1)	Prostate cancer (nmCRPC)	- 1	- II	III		
Darolutamide (ODM-201) 1)	Prostate cancer (mHSPC)	- 1	Ш	Ш		
ODM-109 (oral levosimendan)	ALS	1	- II			
ORM-12741 (alfa-2c adrenoceptor antagonist) 2)	Alzheimer's disease	- 1	lla			
ODM-104 (more effective COMT inhibitor)	Parkinson's disease	- 1	Ш			
ODM-203 (targeted FGFR+VEGFR inhibitor)	Solid tumours	- 1	Ш			
ODM-207 (BET protein inhibitor)	Cancer	1				
1) In collaboration with Bayer 2) In collaboration with Janssen Pharmaceuticals More info about R&D projects at: http://www.orion.fi/en/rd/orion-rd/pipeline/				e comp e ongoi us chan	ing	

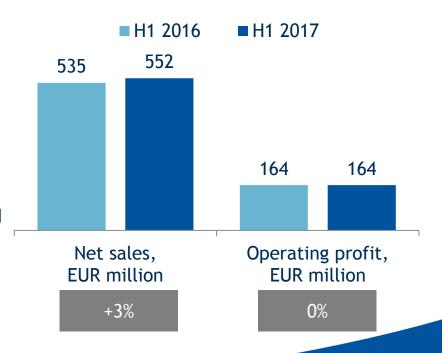






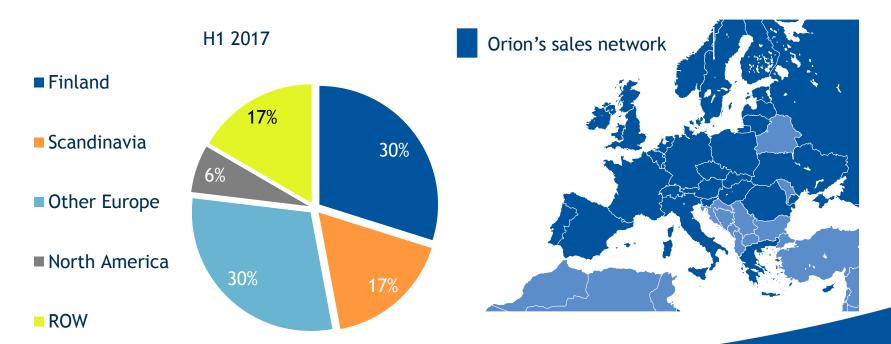
Year has progressed as planned

- Net sales grew slightly from the comparative period.
- Operating profit at similar level to previous year.
- Easyhaler product family maintained good growth.
 Dexdor, biosimilar Remsima, Fermion and Animal Health also increased sales.
- Easyhaler budesonide-formoterol product launched in German market. Marketing authorisation application for Easyhaler salmeterol-fluticasone combined formulation submitted in Europe.
- Outlook estimate for 2017 unchanged.





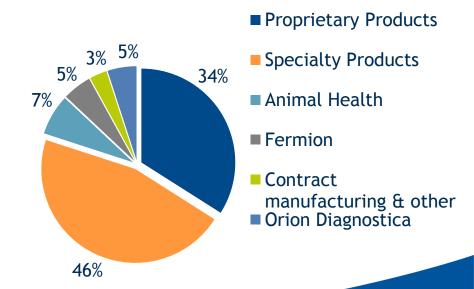
Geographical breakdown of net sales





Breakdown of net sales by business division

Net sales, EUR million	H1 2017	H1 2016	Change
Specialty Products	255	246	+4%
Proprietary Products	186	185	+0%
Animal Health	41	38	+7%
Fermion	28	20	+39%
Contract manufacturing & other	17	19	-12%
Orion Diagnostica	27	28	-4%





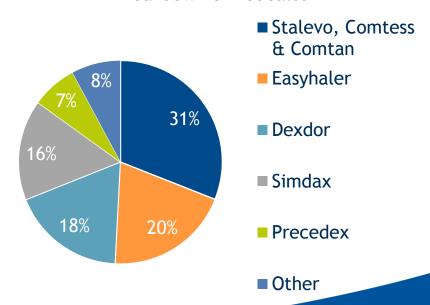
Best-selling pharmaceuticals H1 2017

	Product	Indication	Net sales, EUR million	Change vs. H1 2016
1.	Stalevo Comtess COMTan	Parkinson's disease	58	-19%
2.	¾ Easyhaler®	Asthma, COPD	37	+16%
3.	dexdor	Intensive care sedative	34	+22%
4.	SIMDAX' Slevosimendon	Acute decompensated heart failure	30	+8%
5.	⊚ Remsima ™ Infliximab	Rheumatoid arthritis, inflammatory bowel diseases	28	+28%
6.	DEXDOMITOR DOMITOR DOMOSEDAN & ANTISEDAN	Animal sedatives	18	+45%
7.	Precedex® (dexmedetomidine HCI Injection)	Intensive care sedative	13	+36%
8.	burana	Inflammatory pain	11	+10%
9.	Marevan°	Anticoagulant	10	+6%
10.	Divina® range	Menopausal symptoms	9	+24%
	= Products of Proprietary Products business divisi	on		

Proprietary Products

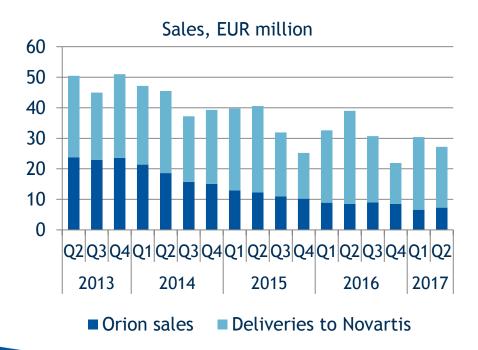
- As expected, sales of Stalevo, Comtess and Comtan continued to decline, but good growth of other products compensated for the decrease.
- Easyhaler product family, Dexdor and Simdax sales increased.
- Easyhaler budesonide-formoterol product launch ongoing in Germany.
- Marketing authorisation application for Easyhaler salmeterol-fluticasone combined formulation submitted in Europe.
- Competitor has launched a generic version of Dexdor in German market.

Breakdown of net sales

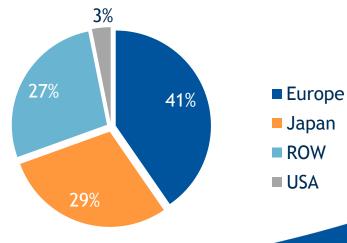




Parkinson's drugs



Sales of Orion's branded Parkinson's drugs by market area MAT3/2017

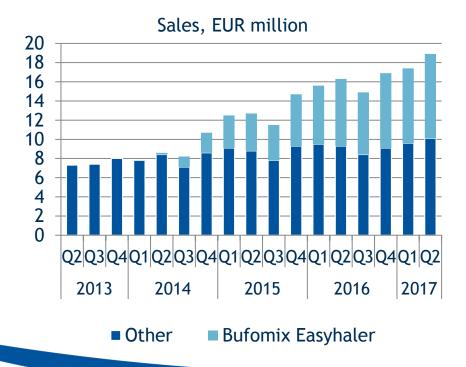


Source: IMS Health sales statistics MAT3/2017



21

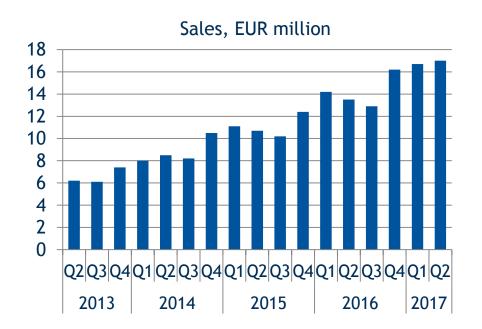
Easyhaler product family

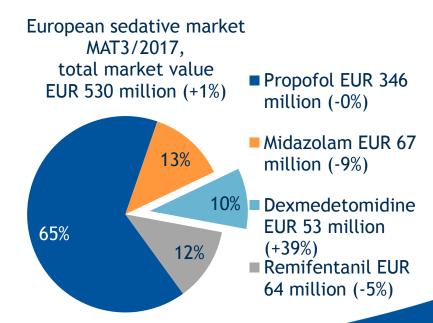


- Total Easyhaler product family sales grew by 16%.
- Bufomix Easyhaler sales grew by 31%.
- Marketing authorisation application for Easyhaler salmeterol-fluticasone combined formulation submitted in Europe.
- Easyhaler budesonide-formoterol launched in Germany.
- Negotiations about commercialisation of product family ongoing in new markets.
- The evaluation of possible new products is ongoing.



Dexdor intensive care sedative





Source: IMS Health sales statistics MAT3/2017



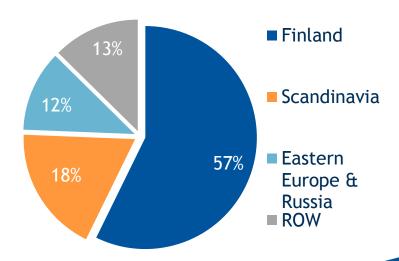
Specialty Products

Net sales in key markets H1 2017

	EUR million	vs. H1 2016
Finland	145	+2%
Scandinavia	47	+12%
Eastern Europe and Russia	30	+15%

- Sales of self-care products and biosimilar Remsima developed well. Growth in net sales of Remsima was mainly due to winning national tendering competition in Norway and commencement of deliveries.
- In Finland changes to reference pricing system for substitutable prescription drugs at beginning of year narrowed so-called price band.

Breakdown of net sales



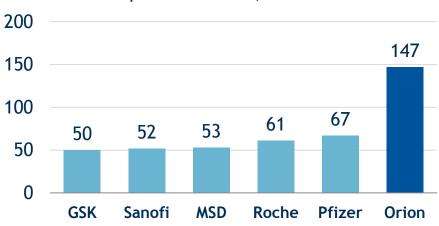


Orion strong in home market Finland

Finnish human pharmaceuticals market H1 2017:

- Wholesale EUR 1,131 million
- Orion's market share 13%
- Growth of total market +1%
- Orion's growth +2%
 - Orion's growth was mainly due to good development in sales of self-care products and Remsima®.

Finland's biggest pharmaceutical companies H1 2017, EUR million

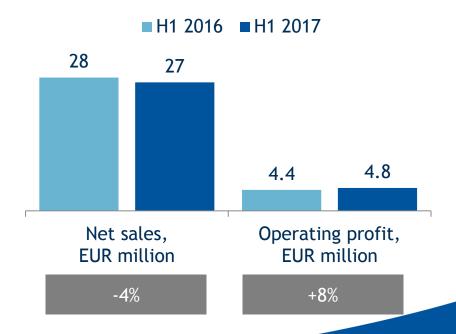


Source: IMS Health sales statistics MAT3/2017




Orion Diagnostica

- QuikRead® tests remained the main product.
- Net sales decreased due to, among other things, periodisation of purchases by significant collaboration partner.









Outlook for 2017

Net sales

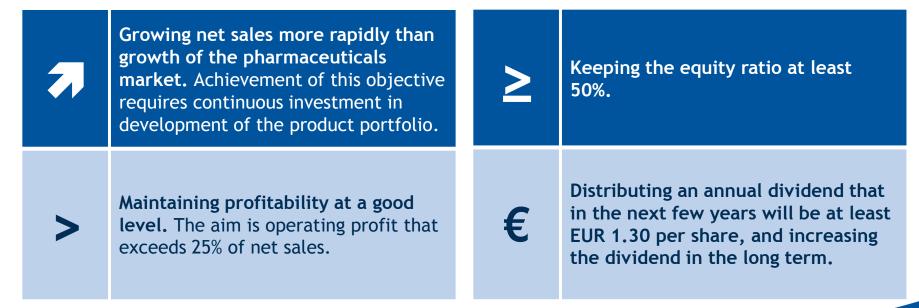
Net sales are estimated to be at similar level to 2016 (net sales were EUR 1,074 million in 2016).

Operating profit

Operating profit excluding material capital gains is estimated to be at least EUR 280 million (operating profit excluding capital gains was EUR 293 million in 2016).

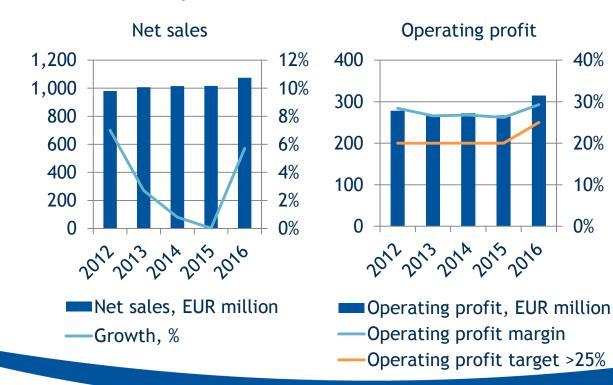


Orion's financial objectives





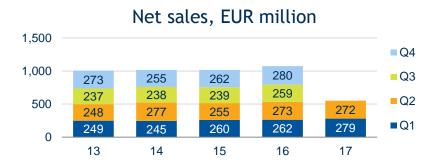
Financial objectives



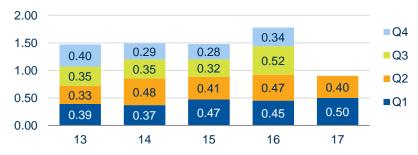




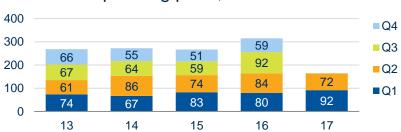
Key figures by quarter



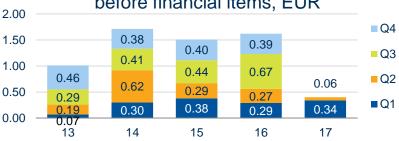




Operating profit, EUR million



Cash flow per share before financial items, EUR



Key figures for 2013-H1/2017

Orion's key figures	2013	2014	2015	2016	H1/2017	Change % vs. H1/2016
Net sales, EUR million	1,006.9	1,015.3	1015.6	1,073.5	551.6	+3.1%
Operating profit, EUR million	267.7	272.4	266.6	314.6	163.5	-0.2%
Profit before taxes, EUR million	264.0	267.8	262.3	310.9	159.5	-1.7%
R&D expenses, EUR million	101.9	106.2	108.1	118.2	52.3	-2.0%
Equity ratio, %	53.6%	52.3%	57.4%	60.8%	58.4%	
Gearing, %	8.4%	-4.7%	-9.6%	-12.4%	15.2%	
ROCE (before taxes), %	38.5%	36.6%	35.7%	40.9%	43.9%	
Return on equity, %	40.3%	41.1%	37.5%	40.3%	42.5%	
Basic earnings per share, EUR	1.46	1.50	1.48	1.77	0.90	-1.5%
Cash flow per share before financial items, EUR	1.02	1.72	1.51	1.62	0.40	-29.2%
Dividend per share, EUR	1.25	1.30	1.30	1.55*		

^{*)} Dividend includes extra dividend of EUR 0.20



Income Statement 2011-H1/2017

Formation of profits, EUR million	2013	2014	2015	2016	H1/2017	Change % vs. H1/2016
Net sales	1,006.9	1,015.3	1015.6	1,073.5	551.6	+3.1%
Cost of goods sold	-393.5	-401.7	-405.8	-421.7	-211.4	+4.8%
Gross profit	613.4	613.6	609.8	651.8	340.1	+2.0%
Other operating income and expenses	5.6	1.7	1.5	24.3	0.1	+256.5%
Sales and marketing expenses	-204.9	-193.4	-190.4	-194.7	-100.5	+8.3%
R&D expenses	-101.9	-106.2	-108.1	-118.2	-52.3	-2.0%
Administrative expenses	-44.5	-43.3	-46.2	-48.7	-23.9	+2.3%
Operating profit	267.7	272.4	266.6	314.6	163.5	-0.2%
Profit before taxes	264.0	267.8	262.3	310.9	159.5	-1.7%
Profit for the period	206.2	211.3	208.2	249.0	126.7	-1.7%

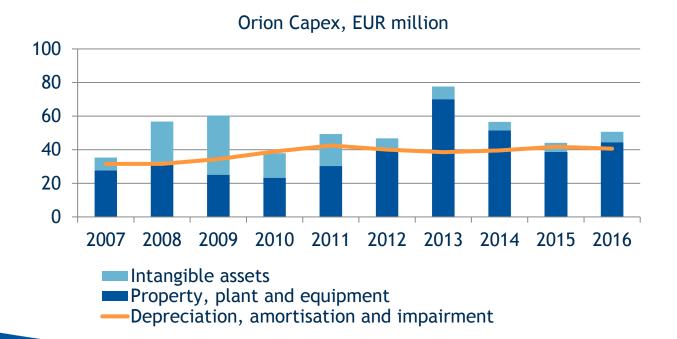


Financial position

FUD william	447	***	51	EUR million	6147		Charage 0/
EUR million	6/17	6/16	Change%	EOR IIIIIIOII	6/17	6/16	Change %
Non-current assets total	385.3	371.4	+3.7%				
Inventories	238.4	213.6	+11.6%	Equity total	550.3	523.0	+5.2%
	200,1		1110/0	Interest-bearing non-current			
Trade receivables	208.1	186.9	+11.3%	liabilities	150.3	175.7	-14.5%
	200, 1	100.7	+11.5/0		130.3	173.7	17.5/0
Other receivables	40.0	44.4	0.00/	Non-current liabilities total	100.7	247.5	44.00/
	48.0	44.1	+8.9%	Hon-current habilities total	190.7	216.5	-11.9%
Cash & cash equivalents &							
money market investments	67.7	119.7	-43.0%	Current liabilities total	206.5	196.1	+5.3%
Current assets total	562.2	564.3	-0.4%	Liabilities total	397.2	412.6	-3.7%
Assets total	947.5	935.7	+1.3%	Equity and liabilities total	947.5	935.7	+1.3%

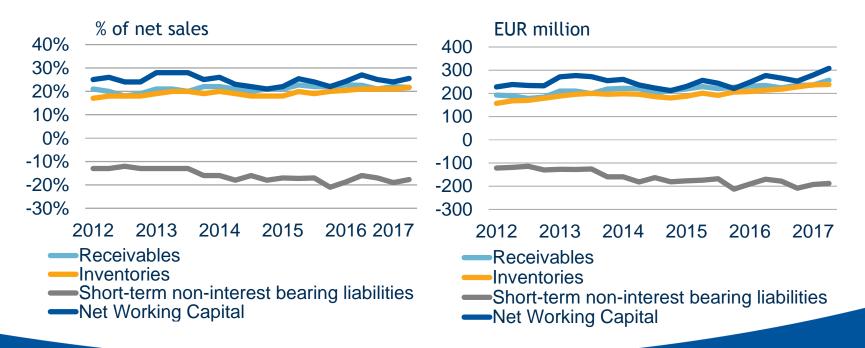


Development of capital expenditure





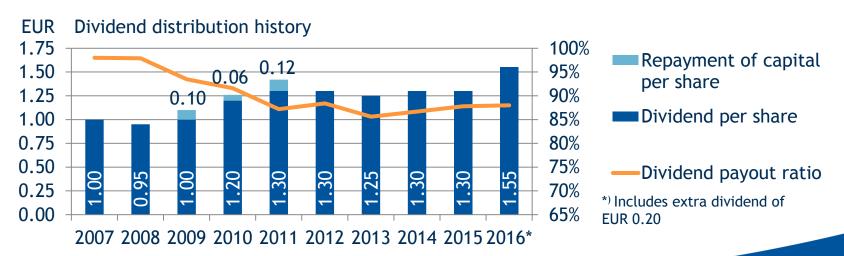
Development of Net working capital





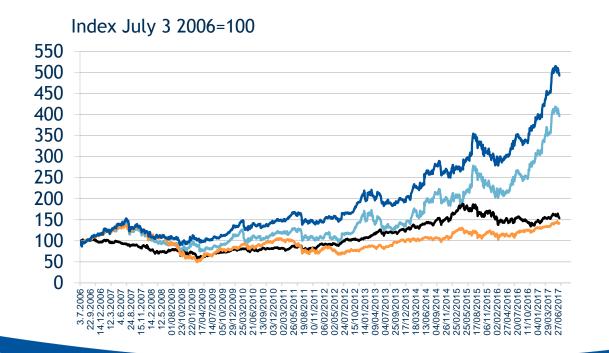
Dividend distribution policy

Orion's dividend distribution takes into account distributable funds and capital expenditure and other financial requirements in medium and long term to achieve the financial objectives.





Orion B share performance, 3 July 2006 - 30 June 2017





Orion B total return

MSCI Europe/

Pharmaceutical

OMX Helsinki



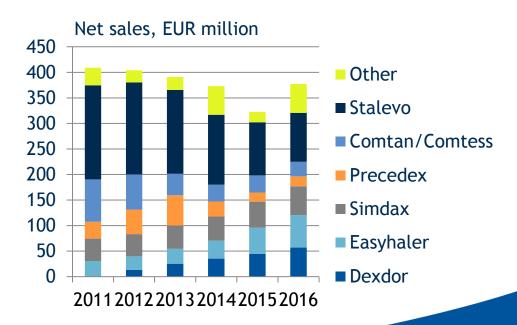


Proprietary Products

- Mainly Orion in-house developed prescription drugs with valid product protection
- Global sales and R&D partner networks

Key drivers for business:

- Easyhaler, Dexdor, & Simdax
- Possible milestones from development pipline projects
- ✓ Generic competition for Stalevo and Comtan/Comtess





Proprietary human pharmaceuticals developed by Orion

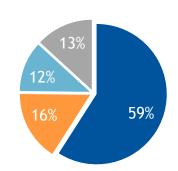
Product	Indication	Year	Easyhaler ®	Year	Indication
dexdor	Sedative for ICU use	2011	Bufomix Easyhaler®	2014	
Stalevo	Parkinson's disease	2003	Formoterol Easyhaler®	2004	
SIMDAX° levosimendan	Acute decompensated heart failure	2000	Budesonid Easyhaler®	2002	Asthma and COPD
Precedex® (dexmedetomidine HCl Injection)	Sedative for ICU use	1999	Beclomet Easyhaler®	1994	
<u>Comtess</u> <u>COMTan</u>	Parkinson's disease	1998	Buventol Easyhaler®	1993	
FARESTON"	Breast cancer	1988			



Steady sales growth for Specialty Products Orion Specialty Products = Gx + OTC including also non-medicinal products

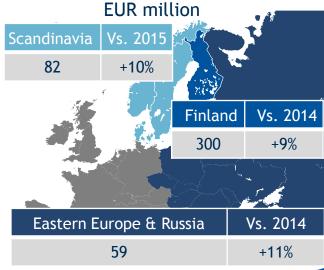






- Finland
- Scandinavia
- Eastern Europe & Russia
- **ROW**

Net sales in key markets in 2016,





Specialty Products — portfolio of hundreds of different product



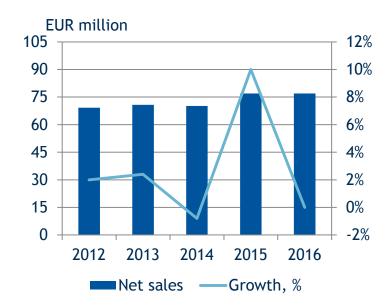








Animal Health



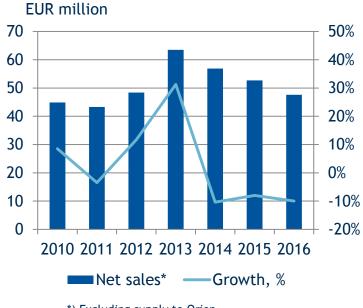
In-house developed proprietary products



- Medicinal and nonmedicinal products for companion animals and livestock
- In-house developed proprietary products sold globally both through own sales network and through partners
- In-licensed products sold in own sales areas



Fermion has an important strategic role







APIs for Orion's proprietary products



Generic APIs for Orion and other pharmaceutical companies

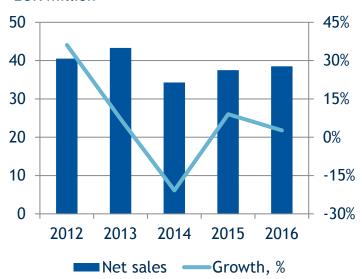


Contract development and manufacturing



Contract manufacturing & other

EUR million









Orion Diagnostica



- Diagnostic test systems for point-of-care testing in healthcare and hygiene testing for industry
- Main market areas: Europe (especially northern), China, USA, Japan
- Own sales units in 9 European countries, distributor network covering over 60 countries
- Focus in point-of-care IVD
- Key products: QuikRead® and GenRead® platforms





1910 1920 1930

1910's

Finland gains independence on 6 December 1917. During The Civil War in 1918 the healthcare system is in a state of chaos, and epidemics wreak havoc.

1917 Three pharmacists establish Orion on 21 September and the first pharmaceutical facility is opened in the centre of Helsinki. Orion's first product is Bellistol, a rifle cleaning oil, and first hit product is dulcin, an artificial sweetener.



1930's

Finland fights diphtheria. The Vaccination Act of 1936 enables effective vaccination programmes.

1934 Orion relocates to larger facilities in Helsinki.

1937 Orion begins to prepare vaccines.

1938 Orion becomes the largest pharmaceutical plant in Finland.

1920's

1940

Most Finnish children suffer from malnutrition and 44-80% have rickets.

1920 The famous paediatrician Arvo Ylppö, starts to tackle rickets.

1922 Orion's share capital is increased through a share issue. 1929 A new share issue to save the company, targeted at doctors and pharmacists in particular. The Orion reconstructa

is born.





1910

1920

1930

1940

1950

1960

1970

1980

12.

__

201



1948 Oriola and Noiro are established 1955 Orion acquires Chymos



1940's

Heroin and other opiates are used as a general medication during the war. After the war, Parliament discusses the nationalisation of pharmaceutical production and distribution.

1944 The Orion plant produces the first batch of penicillin in Finland.

1945 Erkki Leikola, the Managing Director of Orion, participates in the discussion about the future of the pharmaceutical industry also as a Member of Parliament.

1950's

New drugs are introduced to get rid of the tuberculosis - the most significant public health problem in Finland throughout the first half of the 20th century.

1952 Joachim Alberty from Germany is hired to supervise the development of new drugs.
1953 Orion begins to prepare Calmette, a vaccine against tuberculosis.

1960

Orion acquires Lääketehdas Alb. Koponen **1961**

Chip board manufacturer Tiwi is established 1968

Orion begins manufacturing diagnostic products

1960's

Penicillin and other antibiotics revolutionise the treatment of many ordinary infections. Penicillin production becomes a sign of a developed country.

1962 New pharmaceutical plant in Espoo is completed. 1966 Diapam is introduced for the treatment of anxiety. Antibiotics are among Orion's highestselling products in the 1960s.



1970

1980

1988

1990

Orion acquires majority shareholding

in Farmos

1993

Chymos is divested

1995

Orion is listed on Helsinki stock exchange

1999

Normet is divested



company Orion-Yhtymä Ov 1971

1970

Orion acquires Normet

Fermion is established

Orion establishes parent

1970's

Finns are encouraged to improve their lifestyles. Municipal healthcare centres constitute the core of the healthcare system.

1970 Orion starts exporting pharmaceuticals. First hit products are diagnostic quick tests Uricult and Gravitest.

1970 Fermion is established in order to manufacture penicillin.

1974 Orion begins to develop drugs for the treatment of cardiovascular diseases.

1972

Orion establishes Eurocell and divests Tiwi 1974

Orion Diagnostica is established

1980's

The Finnish economy is thriving. The average Finn still consumes a large amount of salt: five kilos per year.

Blood pressure drugs Sembrina and Diurex are among Orion's highest selling products in the 1980s.

1983 Orion introduces its first proprietary drug, the animal sedative Domosedan.

1984 Orion's new head office is completed in Espoo.

1988 Fareston for Breast cancer is launcehed

1990's

A deep recession hits Finland, with more than 500,000 people unemployed.

Mental health problems are discussed more openly.

1990 Orion merges with Farmos, its former competitor.

1993 The antidepressant Seronil is introduced and becomes a bestselling preparation.

1995 Orion becomes the only Finnish company that is still manufacturing drugs in Finland.



1910 1920 1930 1940 1950 1960 1970 1980 1990 **2000 2010**

2002Orion acquires majority shareholding in Kronans Droghandel

2003Noiro is divested
Demerger into Orion Oyj and Oriola-KD Oyj

2000's

The population of Finland is ageing rapidly. The legal amendment concerning the generic substitution of medicines enters force in 2003.

2003 Stalevo, a drug developed and patented by Orion for the treatment of Parkinson's disease, is authorised for marketing.
2005 Generic drugs become Orion's focus area, along with proprietary drugs.
2006 Orion successfully focuses on its core operations: drug production and diagnostics.



2010's

Finns are in better health than ever. The focus is increasingly on the maintenance of well-being, in addition to the treatment of diseases.

2013 Foreign markets represent two-thirds of Orion's net sales. Most of its research operations are carried out in Finland, and all of its own production plants are in Finland. 2014 Generic drugs represent nearly 50% of Orion's net sales.

2016 Burana, the most trusted painkiller in Finland, turns 30.



2017



