

## Disclaimer



This presentation contains forward-looking statements which involve risks and uncertainty factors. These statements are not based on historical facts but relate to the Company's future activities and performance. They include statements about future strategies and anticipated benefits of these strategies.

These statements are subject to risks and uncertainties. Actual results may differ substantially from those stated in any forward-looking statement. This is due to a number of factors, including the possibility that Orion may decide not to implement these strategies and the possibility that the anticipated benefits of implemented strategies are not achieved. Orion assumes no obligation to update or revise any information included in this presentation.

Content

- 1) Orion in brief
- 2) R&D
- 3) Highlights of 1–9/2019
- 4) Outlook and financials
- 5) Businesses
- 6) Sustainability
- 7) Financial calendar

ORION



## **Orion in brief**

**ORION** Building well-being

Investor Presentation  $\ \mbox{\sc Corporation}$ 

### Key messages

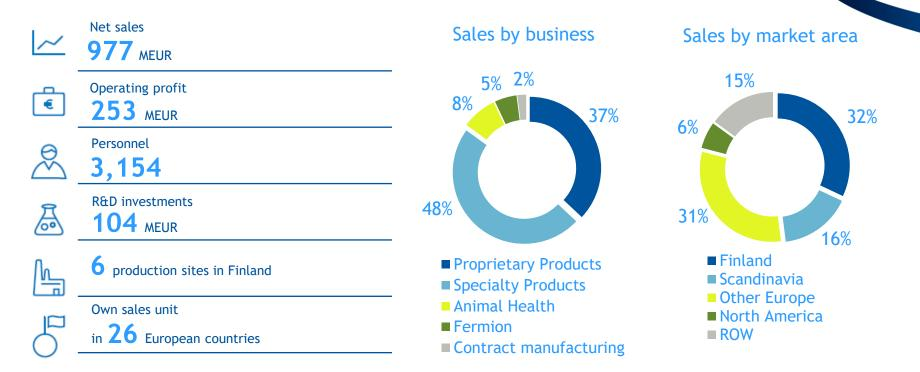


Orion develops, manufactures and markets human and animal pharmaceuticals, and APIs. Products marketed in >100 countries.

2 Balanced business model: Both proprietary drugs and generics.



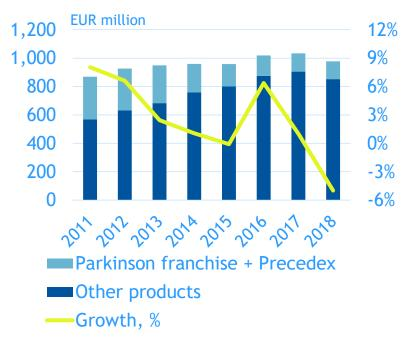
## Orion at a glance (2018 figures)



On 21 April 2018, Orion signed an agreement on the sale of all shares in Orion Diagnostica Oy (i.e. the Orion Diagnostica business division). Following the transaction, that was completed on 30 April 2018, Orion Diagnostica business is reported as discontinued operation. All figures in this presentation are for continuing operations, if not otherwise stated.

## Steady development despite patent expiries

Net sales

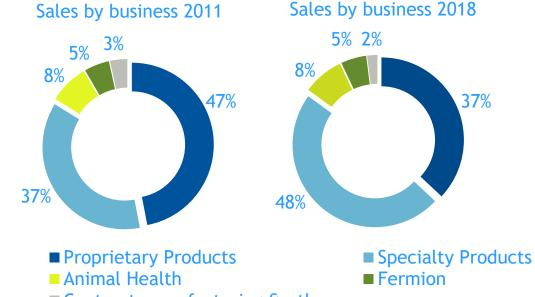




#### **Operating profit**

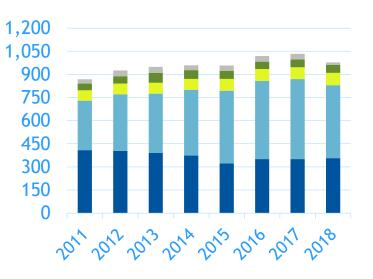
On 21 April 2018, Orion signed an agreement on the sale of all shares in Orion Diagnostica Oy (i.e. the Orion Diagnostica business division). Following the transaction, that was completed on 30 April 2018, Orion Diagnostica business is reported as discontinued operation. All figures in this presentation are for continuing operations, if not otherwise stated.

## Orion's product mix has changed



Contract manufacturing & other

Net sales, EUR million



Opic

### **Our businesses**





## Proprietary Products

In-house developed drugs and other drugs with valid product protection



#### **Specialty Products**

Generic prescription drugs, OTC and non-medicinal products, biosimilars



## Animal Health

Medicine and well-being products for animals



**Fermion** Active pharmaceutical ingredients (APIs)



#### **Contract Manufacturing** Production for other pharmaceutical companies

## 

## Orion's strategy - Mission to build well-being

Ageing population	Advancements in science					
Cost burden in healthcare	Launching innovative and cost-effective pharmaceuticals and treatment methods for <b>patients</b>		Working together for our <b>customers</b>		Succeeding together!	
Increased personal responsibility for health	Continuously improving our performance in <b>sustainability</b>	<b>Growing</b> faster than the market	Nage	Quality and safety	Productivity and flexibility	
	Strong development of <b>profitability</b> is a target		Partnerships	Competitive product portfolio		Growth
Megatrends	s S	trategic targets			Sustainability	
Focus areas	s S	trategic developmen	t projects		Sustaniability	

## Key strategic target in 2019–2023: Growing more rapidly than the growth in the market

Net sales target in 2025

1.5

billion EUR

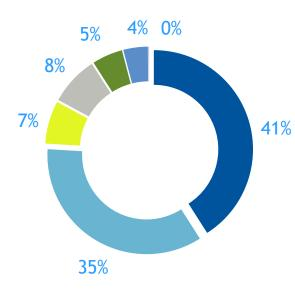
Capital gain from the sale of Orion Diagnostica, EUR 128 million, supports growth opportunities.



Own investments in new clinical trials: E.g. EUR 60 million investment in Phase III trial on ALS (REFALS).	Investments in sales and marketing: E.g. strengthening the Easyhaler® product family sales force in Germany.
In-licensing and product acquisitions: E.g. reacquisition of Stalevo sales rights in Europe.	Investments supporting growth estimated at EUR 30 million in 2019.

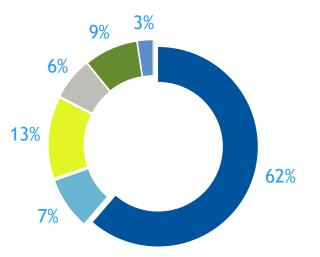
## Orion had ~69,000 shareholders on 30 September 2019

By number of shares



- Households (Finnish retail)
- Non-Finnish holders and nominee-registered
- Private corporations
- Public sector
- Non-profit institutions
- Financial and insurance corporations
- Other

#### By number of votes



ORIC



## **Research and development**

Investor Presentation © Orion Corporation



### Focus areas of Orion's R&D





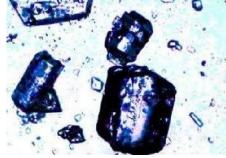
#### **Proprietary products**

- Central nervous system
- Oncology
- Respiratory (Easyhaler® product family)
- Rare diseases (Finnish disease heritage)



#### Animal Health

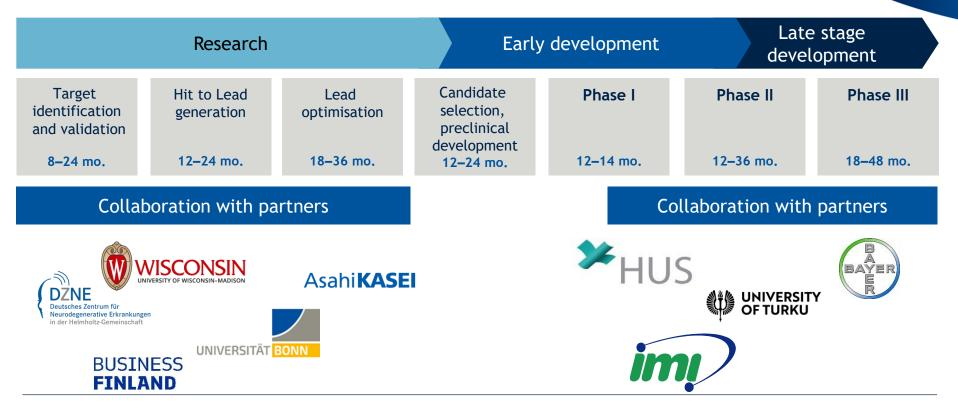
 Orion utilises the R&D of proprietary products to develop new medicines for animals



### Fermion

- APIs to Orion's proprietary products
- Generic APIs
- Contract development for pharmaceutical companies

## Together we can achieve more in R&D



## Orion's key clinical drug development projects

Project	Indication	Phase		Registration	
Easyhaler® tiotropium	COPD	Bioequivalence study			
Darolutamide 1)	Prostate cancer (nmCRPC)	I.	II	III	Registration
Darolutamide 1)	Prostate cancer (mHSPC)	I.	II	Ш	
ODM-109 (oral levosimendan)	ALS	I.	II	Ш	
ODM-203 (targeted FGFR+VEGFR inhibitor)	Solid tumours	I	Ш		
ODM-207 (BET protein inhibitor)	Cancer	1.1			
ODM-208 (CYP11A1 inhibitor)	Prostate cancer (CRPC)	1.1			
ODM-209 (CYP11A1 inhibitor)	Prostate cancer (CRPC), breast cancer	1			
<sup>1)</sup> In collaboration with Bayer		= Co	mpleted		
More information on R&D projects: www.orion.fi/en/rd/orion-rd/pipeline/			ngoing		= Status changed



16

ARAMIS trial: Efficacy and safety of darolutamide in nonmetastatic castrationresistant prostate cancer



Orion and Bayer's phase III trial of darolutamide for non-metastatic castrationresistant prostate cancer

- Darolutamide was approved in the USA under the FDA Priority Review designation in July 2019.
- The application for marketing authorisation has been submitted for example in Japan and the EU.
- Detailed data presented at the ASCO GU 2019 and in the New England Journal of Medicine.
- Darolutamide significantly extended metastasis-free survival with a favourable safety profile compared to placebo.
- Phase III ARASENS trial for metastatic prostate cancer continues.



## Financial impacts of darolutamide

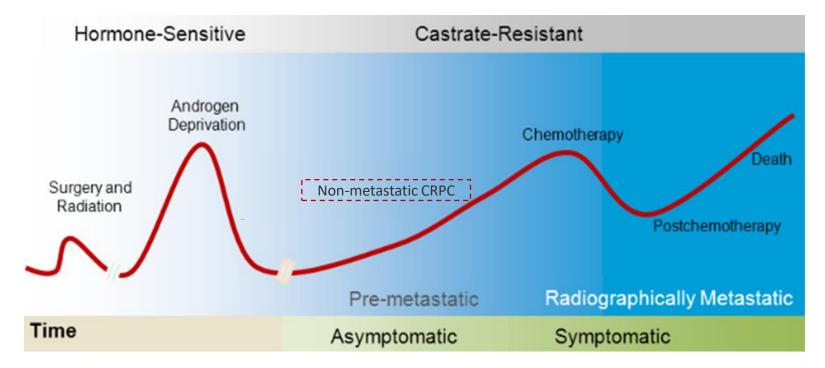
- **Bayer** has the right to commercialize darolutamide globally.
- Orion has the option of co-promoting in Europe. Orion will manufacture the product.
- Milestone payments upon first commercial sales:
  - EUR 45 million in the US Q3/2019
  - EUR 20 million in the EU
  - EUR 8 million in Japan
- Tiered royalties on product sales
  - Approx. 20%, including production revenue.
- Potential one-off payments if certain sales targets are met.



## Non-metastatic castration-resistant prostate cancer (nmCRPC)

- A form of prostate cancer associated with rising PSA (Prostate-Specific Antigen) levels despite androgen deprivation therapy (ADT).
- The cancer has not yet spread beyond the prostate region.
- High risk for progression to metastatic disease.
- Until recently, there have been no effective treatment options for this stage. The goal is to achieve disease control without impacting patients' daily lives.

Until recently, there have been no effective treatment options for CRPC patients who have rising Prostate-Specific Antigen (PSA) levels while on ADT and no detectable metastases



Opio



- Darolutamide is a non-steroidal androgen receptor antagonist that binds to the receptor with high affinity and inhibits the growth of prostate cancer cells.
- In preclinical studies, darolutamide has demonstrated low blood-brain barrier penetration.
- This may explain the overall low incidence of central nervous system related adverse events.



### **ARAMIS Phase III trial design**





Men with nmCRPC currently being treated with ADT, and at high risk for developing metastatic disease Randomization 2:1 1,200 mg darolutamide + ADT (600 mg twice a day) – 955 patients

Placebo twice a day + ADT - 554 patients

#### Primary endpoint

• Metastasis-free survival (MFS)

#### Secondary endpoints

- Overall survival (OS)
- Time to pain progression
- Time to initiation of first cytotoxic chemotherapy
- Time to first symptomatic skeletal event
- Safety and tolerability

Summary of results: Darolutamide shows substantial efficacy and favourable safety profile

- Darolutamide significantly improves metastasis-free survival (MFS):
  - Median 40.4 months with darolutamide vs 18.4 months with placebo
  - Overall improvement of 22 months
- Positive trend in overall survival (OS):
  - 29% reduction in risk of death at interim analysis (P=0.045).

- Darolutamide has a favorable safety profile:
  - It didn't increase rates of critical adverse events (seizures, falls, fractures, rash, cognitive disorder, mental impairment, hypertension) compared to placebo.
  - Only fatigue occured in >10% of patients.
  - Discontinuation rates similar between darolutamide and placebo.
- Significant benefit over placebo for time to pain progression:
  - 40.3 months vs. with placebo 25.4 months

ARASENS trial continues in order to expand the indication to metastatic prostate cancer

#### Patients

• Men with metastatic, hormone-sensitive prostate cancer

#### Treatment

 Darolutamide plus androgen deprivation therapy and six cycles of docetaxel (chemotherapy)

#### Endpoints

• Primary:

Darolutamide over placebo in overall survival

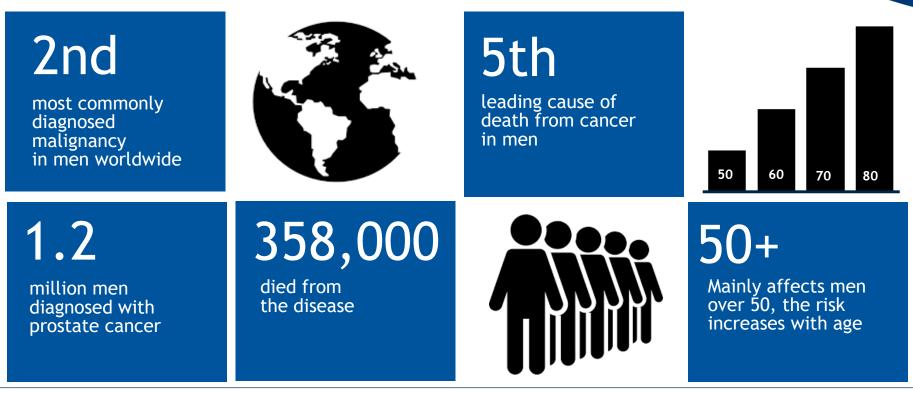
• Secondary:

Time to castration resistance, time to antineoplastic therapy, time to first symptomatic skeletal event, time to initiation of opioids, time to pain progression, and to characterize the safety and tolerability of darolutamide

Status

• Recruitment finalized, estimated completion of the trial in 2022.

## Global prostate cancer estimates (2018)



## ODM-109: Oral levosimendan for ALS

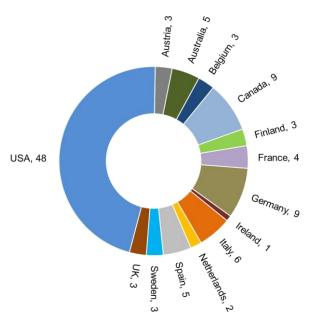


- First patients recruited in July 2018 for the Phase III clinical trial (REFALS).
- By enhancing respiratory muscle function in ALS patients, orally administered levosimendan can help maintain breathing capacity and benefit overall functioning of ALS patients.
- Orion is investing approximately EUR 60 million over three years in the trial.

- The aim is to apply for marketing authorisation in the USA and Europe.
- Levosimendan has been granted an Orphan Drug Designation in the USA and in the EU.
- It is a molecule originally developed by Orion for the treatment of acute decompensated heart failure. Simdax® has been in the market for this indication since 2000.

## **REFALS** patient recruitment completed

#### 104 ALS centres in 14 countries



- REFALS is an Orion study
- 1<sup>st</sup> patient randomised July 2018
- Last patient randomisation in July 2019
  - Study results expected in H2 2020
- Number of patients in the study 496
- Objective to demonstrate benefit of oral levosimendan on respiratory and overall function in ALS
- And safety in prolonged use in ALS patients

#### Primary endpoints

- 12 weeks: Slow vital capacity (Breathing capacity compared to normal subjects)
- 48 weeks: ALS functional rating scale (Overall assessment of ALS symptoms)

#### www.clinicaltrials.gov: NCT03505021

## ALS (Amyotrophic lateral sclerosis) as a rare disease



1-2/	~16,800	~12,500	~450-50	
100,000			Patients in Finland	
Incidence	Patients in the US in 2017	Patients in Europe		

## н Ĥ PREGNENOLONE HO All other steroid hormones

**CYP11A1 INHIBITOR** 

**CHOLESTEROL** 

Sex hormones (E.g. estrogen, progesterone, testosterone ٠

н

- Glucocorticoids (E.g. hydrocortisone) •
- Mineralocorticoids (E.g. aldosterone) .

## CYP11A1 inhibitors (ODM-208 and ODM-209)

- First-in-class compounds
- Orion leads the development in the world
- CYP11A1-inhibitors prevent the synthesis of ALL steroid hormones
- Glucocorticoids and mineralocorticoids need to be replaced during therapy



## CYP11A1 inhibitors have wide potential indications

- Prostate cancer (1.3 million cases/year; the 2<sup>nd</sup> most common cancer in males in the world<sup>1</sup>)
- 70% of breast cancers (estrogen receptor-positive cancers;
   1.5 million cases/year; the most common cancer in females<sup>1</sup>)
- Endometrial cancer of the uterus (0.4 million cases/year<sup>1</sup>)
- Adrenocortical carcinoma (very rare, 1 case/million/year)
- Some hormone-producing benign tumors

<sup>1</sup>Bray F ym. CA Cancer J Clin 2018; 68:394-424

## Orion investigates CYP11A1 inhibitors in two first-in-human Phase I-II trials

#### The CYPIDES trial (ODM-208)

- Advanced prostate cancer that progressed during ≥1 novel hormonal therapy and chemotherapy
- Opened up for patient enrollment on March 19, 2018
- Continues to accrue patients in Finland, France, and the U.K.

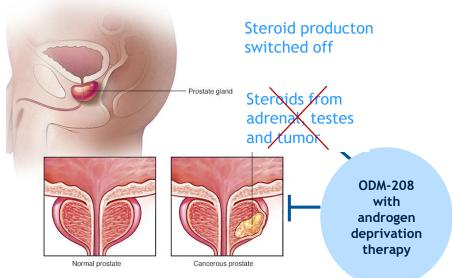
#### The STESIDES trial (ODM-209)

- Advanced prostate cancer that progressed during one or more novel hormonal therapy and chemotherapy
- Advanced breast cancer that progressed during two or more systemic treatments
- Opened up for patient accrual in April 2019



## ODM-208: Pan-steroid hormone synthesis inhibitor (CYP11A1 inhibitor) for castration-resistant prostate cancer

- Steroid hormones stimulate the growth of hormonally regulated cancers, such as most prostate and breast cancers.
- Hormonal treatments are highly effective, but drug resistance will often eventually emerge and cancer will start growing again.
- Preclinical studies have shown that ODM-208 inhibits the synthesis of steroids hormones. It has potential efficacy also for those cancers that have become resistant to the standard hormonal treatments.
- The steroid hormones that are needed and do not promote cancer growth are replaced with additional medication.



OUNDATION FOR MEDICAL EDUCATION AND RESEARCH. ALL RIGHTS RESERVED.



## Highlights in January-September 2019





# Marketing authorisation for darolutamide in the USA - application review ongoing in other main markets

Marketing authorisation granted for darolutamide in the USA. Application review ongoing in Europe, Japan and other core markets.

Net sales and operating profit were higher than in the comparative period.
 Both net sales and operating profit include EUR 45 million milestone from Bayer.
 Outlook remains unchanged.



Easyhaler® and Simdax® showing strong performance.

Specialty Products' net sales turned to mild growth led by strong sales in Scandinavia. Price competition and disruptions in availability had a negative impact.

4

REFALS patient recruitment completed. REFALS evaluates orally administrated levosimendan (ODM-109) for the treatment of symptoms of ALS.

## Key figures 1-9/2019

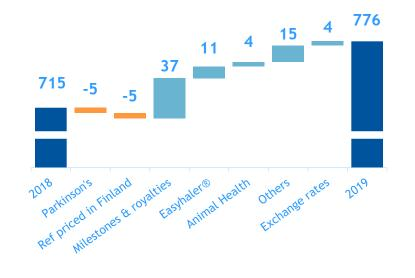


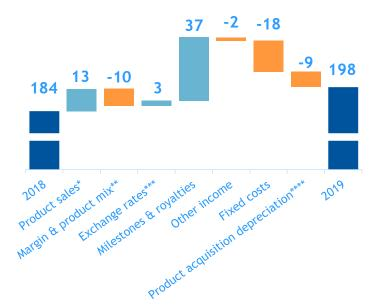
Net sales	Operating profit	Operating profit margin	Cash flow per share before financial items*
776	198	25%	1.28
MEUR (715) +9%	MEUR (184) +7%	(26%)	EUR (2.10) -39%

\*) Comparison period cash flow per share before financial items includes both continuing and discontinued operations

#### Development of net sales and operating profit

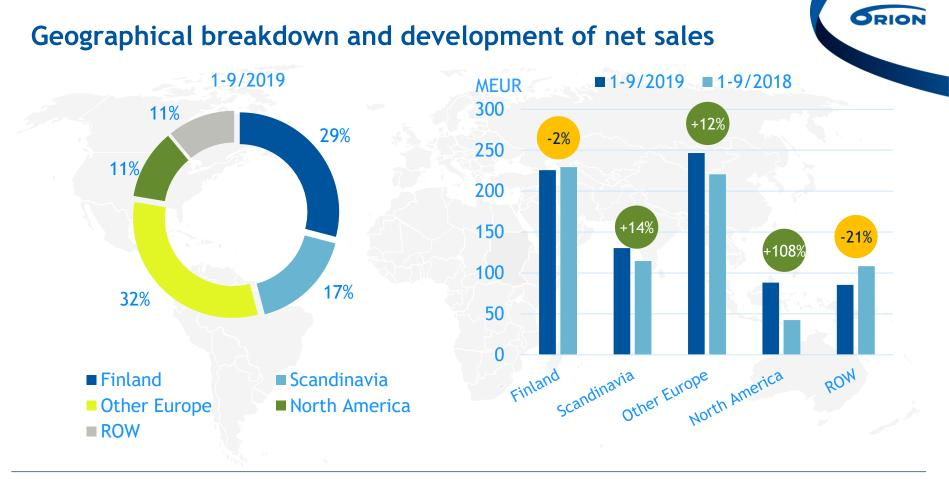
Net sales





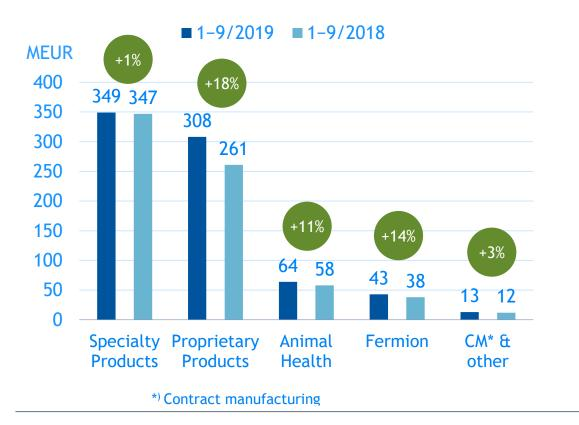
\* Product sales without sales margin and product mix change and exchange rate effect \*\*\* Exchange rate effect on gross margin \*\* Product sales margin and product mix change but without exchange rate effect \*\*\* Acquisition of European sales and distribution rights for Stalevo® and Comtan®

**Operating profit** 



#### Investor Presentation © Orion Corporation 38

#### Growth in all business divisions



1-9/2019 2% 5% 8% 40% 45% Proprietary Products Specialty Products Animal Health Fermion ■ CM\* & other

Opic

## Best-selling pharmaceuticals 1-9/2019

	51	Indication	(EUR million)	1-9/2018
1.	EASYHALER	Asthma, COPD	75	+16%
2.	Stalevo Comtess COMTan	Parkinson's disease	70	-7%
3.	SIMDAX Sleves in ender	Acute heart failure	49	+14%
4.	dexdor	Intensive care sedative	46	-5%
5.	Biosimilars <b>©Remsima</b> Riteria Addimumbi	Rheumatoid arthritis, inflammatory bowel diseases, lymphoma	28	+47%
6.		Animal sedatives	28	+20%
7.	burana	Inflammatory pain	18	+10%
8.	Divina series Divina	Menopausal symptoms	14	+5%
9.	Marevan	Anticoagulant	11	-7%
10.	Solomet®	Inflammation	10	+5%

Net sales

40

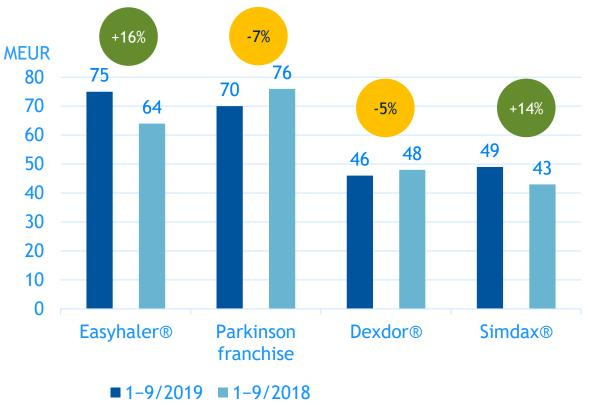
Change vs



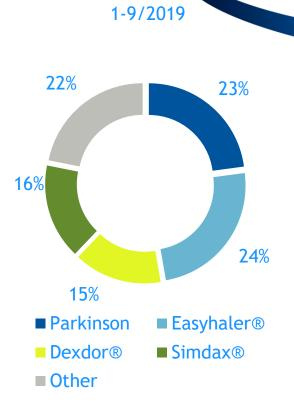


## **Proprietary Products**



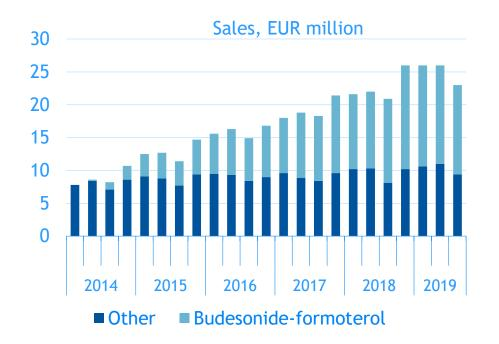


# Easyhaler® product family and Simdax® growing



ORION

# Easyhaler® product family will be a key source of growth in the next few years



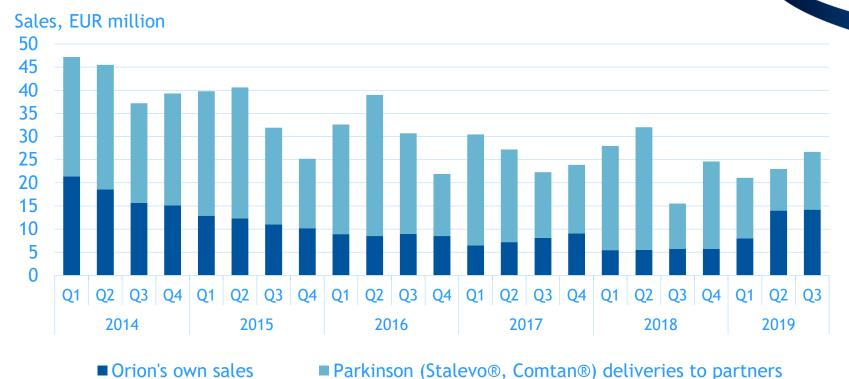
- Budesonide-formoterol Easyhaler® continued strong growth.
- Product family total sales: +16



+23%

- Salmeterol-fluticasone sales developed slower than anticipated.
- Development of Easyhaler® tiotropium continues.

## Share of Orion's own sales in Parkinson growing

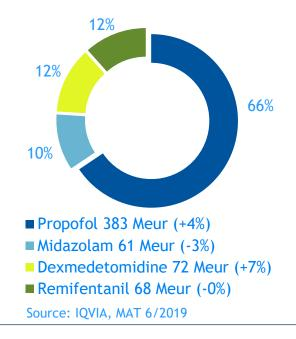


Opic



#### Sales of Dexdor® declining due to generic competition

Total value of European sedatives market: EUR 585 million (+4%)



20

Sales, EUR million

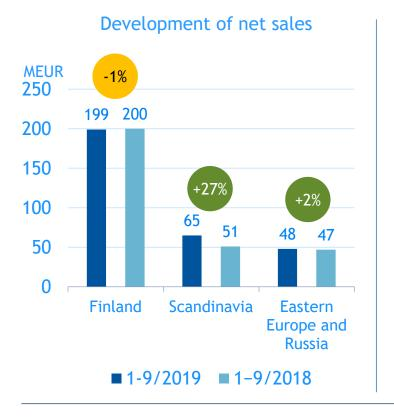




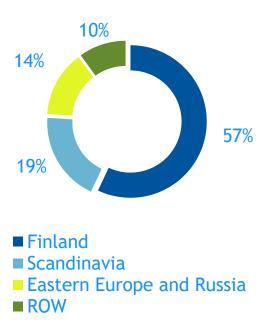
**Specialty Products** 



## Specialty Products: tight price competition continued

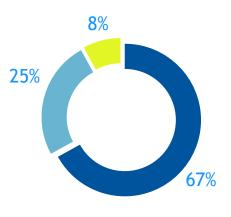


Net sales by region 1-9/2019



Net sales by product 1-9/2019

OPIO



Generic drugs
Self-care products
Biosimilars

#### In Finland, price competition has led to a decline in the entire market of reference priced prescription drugs

The market of reference priced prescription drugs in Finland (1-9/2019)

MEUR **319** (342)

Market development



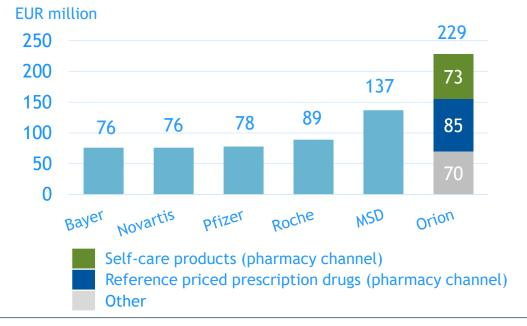
The sales of Orion's reference priced prescription drugs in Finland



Orion's development

#### Orion is strong in home market Finland

Human pharma market in Finland 1-9/2019 Medicinal and non-medicinal products in hospital and pharmacy channels: EUR 2,083 million



Reference priced prescription drugs Orion market share in pharmacy

**27%** 

Self-care products Orion market share in pharmacy

**25%** (24%)

Human pharmaceuticals total

Orion market share in hospital & pharmacy

(12%)



#### **Orion's key business targets in 2019**

**1.** Preparation for the commercialisation of darolutamide. ARASENS trial (metastatic prostate cancer) continues in order to expand the indication for the molecule.

**2.** Development of orally administered levosimendan (ODM-109) (REFALS) for ALS in phase III clinical trial and preparation for its possible commercialisation.

- Marketing authorisation applications submitted in the main markets.
- Marketing authorisation granted in the USA by FDA in July 2019.
- With recruitment completed, the ARASENS trial continues as planned.
- Patient recruitment completed in July 2019.
- Orion has initiated an assessment on the prospects of launching the product in the United States on its own.



#### Orion's key business targets in 2019

**3.** Strengthening Orion's position as the most significant provider of generic drugs in Finland. Competitive product portfolio in Specialty Products and strengthening of product launches.

**4.** Accelerating the growth of the Easyhaler® product family and strengthening its market position.

Salmeterol-fluticasone launch in Europe.

**5.** Evaluation of new in-licensing opportunities in Europe, particularly in the area of hospital care.

• Orion's sales volume in Finland grew faster than the market.

• Easyhaler® product family sales increased by 16 per cent.

The work continues.



# Outlook



#### Investments in growth EUR 30 million in 2019



- The ongoing projects supporting growth are expected to burden Orion's profit in 2019 by an estimated EUR 30 million.
- This comprises clearly increased depreciation as well as investments in sales and marketing and research.

 At the same time, operating profit is burdened by intense price competition in the market and gradually expanding generic competition for Orion's old proprietary drugs.

#### Outlook for 2019



Net sales	Orion estimates that in 2019 net sales will be slightly higher than in 2018 (net sales in 2018 were EUR 977 million). The estimated net sales include the possible EUR 45 million milestone payment associated with the commercialisation of darolutamide.
Operating profit	Operating profit is estimated to be <b>at the same level</b> as in 2018 (operating profit in 2018 was EUR 253 million). The estimated operating profit includes the possible EUR 45 million milestone payment associated with the commercialisation of darolutamide as well as significant investments in actions to generate growth.



## **Financials**



#### **Orion's financial objectives**



Growing net sales more rapidly than growth of the pharmaceuticals market. Achievement of this objective requires continuous investment in development of the product portfolio.



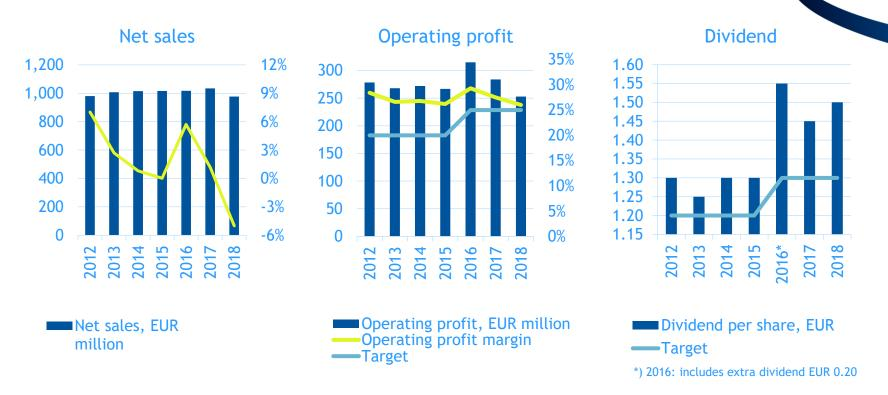
€

Keeping the equity ratio at least 50%.



Maintaining profitability at a good level. The aim is operating profit that exceeds 25% of net sales. Distributing an annual dividend that in the next few years will be at least EUR 1.30 per share, and increasing the dividend in the long term.


#### **Financial objectives**



On 21 April 2018, Orion signed an agreement on the sale of all shares in Orion Diagnostica Oy (i.e. the Orion Diagnostica business division). Following the transaction, that was completed on 30 April 2018, Orion Diagnostica business is reported as discontinued operation. All figures in this presentation are for continuing operations, if not otherwise stated.

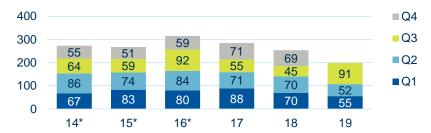
ORIO

## Key figures by quarter

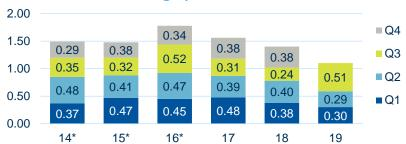


#### Net sales, EUR million

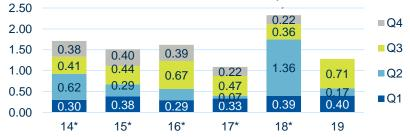
#### Operating profit, EUR million



#### Basic earnings per share, EUR



# Cash flow per share before financial items\*, EUR



\*) continued and discontinued operations

### Key figures

Orion's key figures	2014	2015	2016	2017	2018	1-9/ 2019	Change vs. 1-9/2018
Net sales, EUR million	1,015.3	1,015.6	1,073.5	1,033.6	977.5	492.8	-0.1%
EBITDA					293.9	239.3	+11.8%
Operating profit, EUR million	272.4	266.6	314.6	284.1	252.8	197.8	+7.4%
Profit before taxes, EUR million	267.8	262.3	310.9	277.7	248.4	196.1	+8.4%
R&D expenses, EUR million	106.2	108.1	118.2	99.1	104.0	86.5	+13.5%
Equity ratio, %	52.3%	57.4%	60.8%	64.6%	<b>68.8</b> %	78.2%	
Gearing, %	-4.7%	<b>-9.6</b> %	-12.4%	-1 <b>.9</b> %	-17.1%	-12.1%	
ROCE (before taxes), %	36.6%	35.7%	40.9%	36.2%	44.3%	32.3%	
Return on equity, %	41.1%	37.5%	40.3%	34.2%	45.5%	<b>27.9</b> %	
Basic earnings per share, EUR	1.50	1.48	1.77	1.56	1.40	1.10	+8.2%
Interest bearing net debt					-132.1	-85.8	+16.9%
Cash flow per share before financial items, EUR	1.72	1.51	1.62	1.09	2.32	1.28	-39.1%
Dividend per share, EUR	1.30	1.30	1.55*	1.45	1.50		
		= includes l	both continui	ing and discon	tinued (Orio	n Diagnosti	ca) operations

ORION

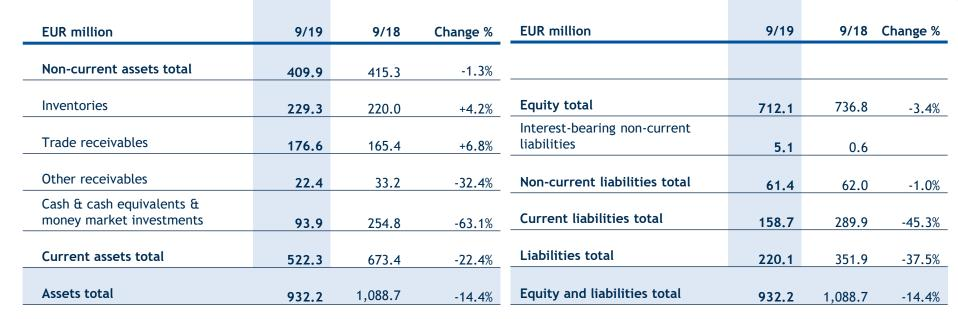
#### **Income statement**

Formation of profits, EUR million	2014	2015	2016	2017	2018	1-9/2019	Change vs. 1-9/2018
Net sales	1,015.3	1,015.6	1,073.5	1,033.6	977.5	776.5	+8.6%
Cost of goods sold	-401.7	-405.8	-421.7	-417.6	-387.9	-304.6	+6.3%
Gross profit	613.6	609.8	651.8	616.0	589.6	471.9	+10.1%
Other operating income and expenses	1.7	1.5	24.3	4.9	5.5	1.7	-56.9%
Sales and marketing expenses	-193.4	-190.4	-194.7	-188.9	-195.3	-154.9	+10.7%
R&D expenses	-106.2	-108.1	-118.2	-99.1	104.0	-86.5	+13.5%
Administrative expenses	-43.3	-46.2	-48.7	-48.8	-43.0	-34.4	+7.0%
Operating profit	272.4	266.6	314.6	284.1	252.8	197.8	+7.4%
Profit before taxes	267.8	262.3	310.9	277.7	248.4	196.1	+8.4%
Profit for the period for continuing operations				219.1	197.3	155.2	+ <b>8.1</b> %
Profit for the period for discontinued operations				7.0	132.9		
Profit for the period	211.3	208.2	249.0	226.0	330.3	155.2	-44.0%

The 2014-2016 figures in the table include both continuing and discontinued (Orion Diagnostica) operations.

ORION

**Financial position** 



The consolidated statement of financial position 9/18 includes both continuing and discontinued operations.

### **Development of capital expenditure**

#### Orion Capex, EUR million



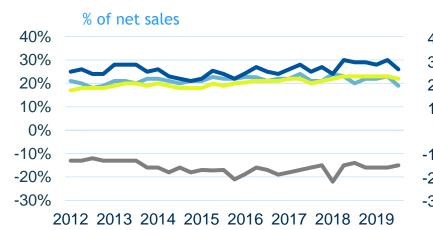




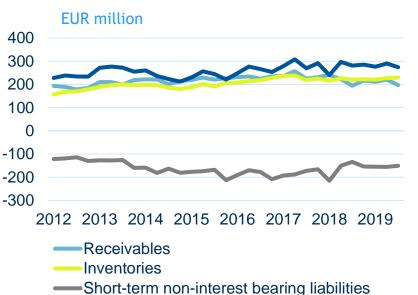
Intangible assets

 Depreciation, amortisation and impairment

#### Development of net working capital



- —Receivables
- Inventories
- -Short-term non-interest bearing liabilities
- —Net Working Capital

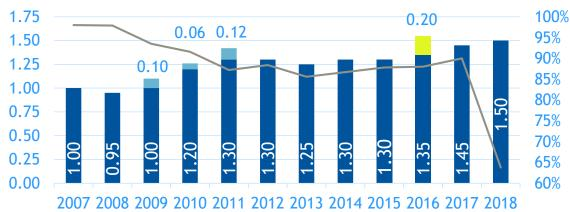


-----Net Working Capital

ORIC

### **Dividend distribution policy**

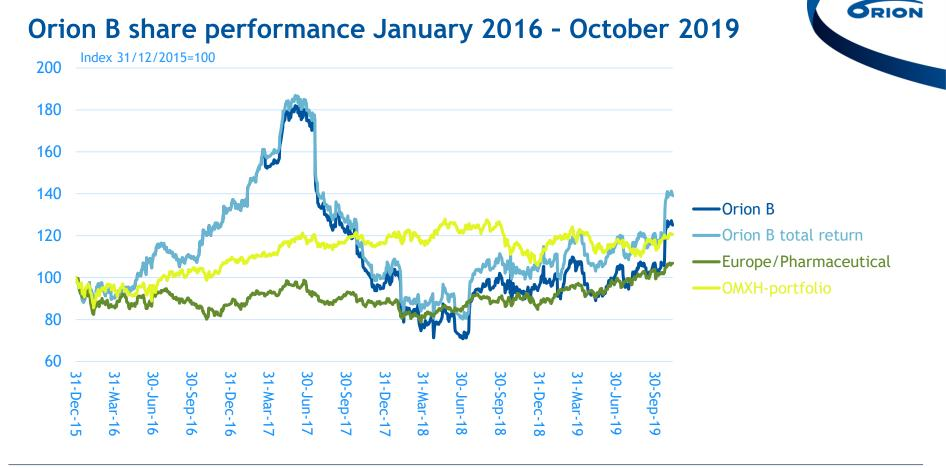
• Orion's dividend distribution takes into account distributable funds and capital expenditure and other financial requirements in medium and long term to achieve the financial objectives.



#### EUR Dividend distribution history



100th anniversary dividend
 Repayment of capital per share
 Dividend per share
 Dividend payout ratio

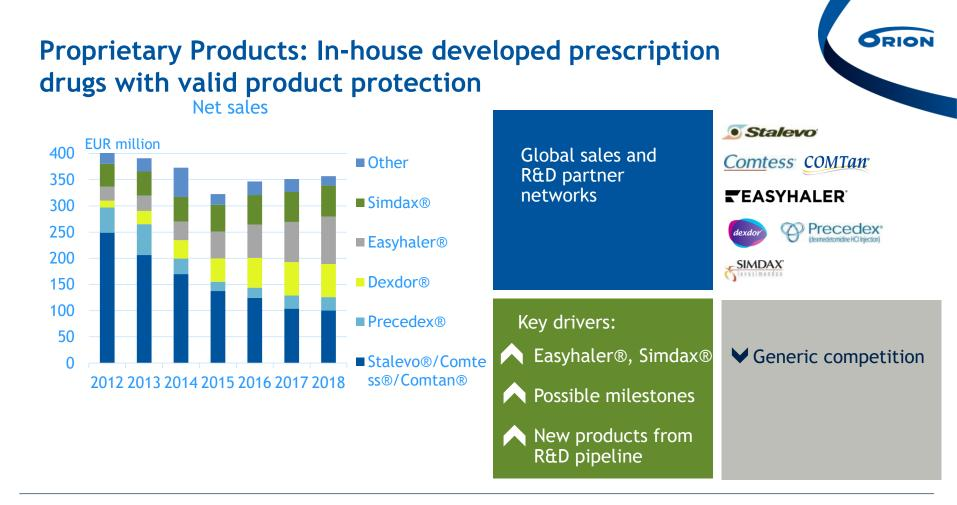


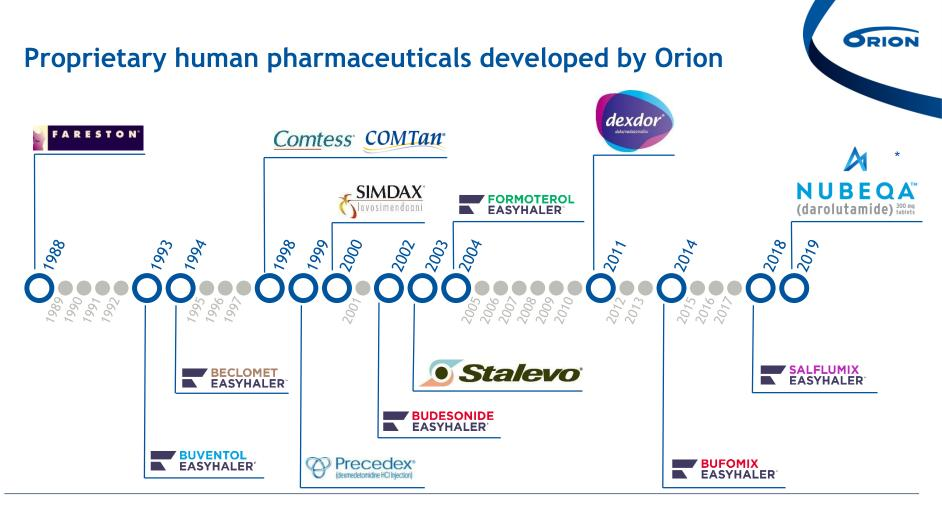
#### Investor Presentation © Orion Corporation



## **Business units**







Diverse treatment options for asthma and COPD by utilizing the same inhaler technology

- Easyhaler® is a dry-powder inhaler developed in-house
- Orion has developed Easyhaler-adapted dry powder formulations of several well-known generic active substances:
  - salbutamol, beclometasone, budesonide, formoterol, salmeterol and fluticasone
- Key benefits:
  - Dosing accuracy and consistent deposition
  - Easy to teach, learn and use
  - A wide range of products



EASYHALER

ORION

## Easyhaler® product family is expanding



## **EASYHALER**



**1984** The idea of Easyhaler is born



19931994SalbutamolBeclometEasyhalerEasyhaler



19942002BeclometasoneBudesonideEasyhalerEasyhaler



**2004** Formoterol Easyhaler



**2014** Bufomix Easyhaler



2018 Salmeterol-Fluticasone Easyhaler 2018 Tiotropium development started

# Specialty Products: Generic prescription drugs, biosimilars and OTC including also non-medicinal products









71

#### **Animal Health**

EUR million 105 12% 10% 90 **8**% 75 **6%** 60 **4%** 45 2% 30 0% 15 -2% 0 -4% 2012 2013 2014 2015 2016 2017 2018 Net sales — Growth, %

DOMOSEDANI & DOMITOR D ANTISEDANI & DEXDOMITOR D DOMOSEDAN GEL & Sileo	In-licensed products sold in own sales areas
In-house developed proprietary products sold globally through own sales network and through partners	Medicinal and non- medicinal products for companion animals and livestock

ORION

### Fermion has an important strategic role







\*) Excluding supply to Orion

Active pharmaceutical ingredients (APIs) for Orion's own Proprietary Products



Generic APIs for Orion and other pharma companies Contract development and manufacturing of APIs

## Fermion's new production plant operational in Hanko - nearly 100% of production is exported



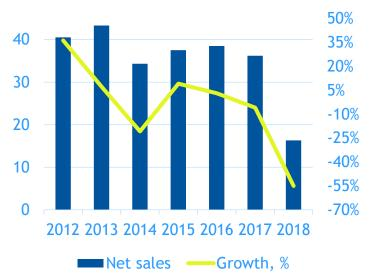
# EUR >306,000200->~20millionm²300 t

Expansion investment 2016-2018 Production facility and equipment for the production of APIs Enables Number of APIs capacity manufactured increase at Hanko

- Special expertise in demanding production of active pharmaceutical ingredients (APIs), e.g. extremely potent substances.
- The aim is to captively manufacture the APIs for Orion's in-house developed proprietary drugs, such as darolutamide.
- Modernised, advanced technology at Hanko strengthens Fermion's global competitive position, meets increasingly strict regulatory requirements and provides the means to meet growing demand.
- The Hanko facility manufactures azathioprine and entacapone, among others, in which Fermion is the leading manufacturer globally.

### **Contract manufacturing & other**

#### EUR million



Pharmaceutical manufacturing for other companies



ORION





# Sustainability is built into Orion's mission





Key themes of corporate responsibility

Ensure patient safety and availability of medicines Responsibility for the environment - production according to the principles of sustainable development

Taking care of Orionees Ethics and transparency of operations





ORIO

#### **Orion calendar**

Financial Statement Release for 2019 AGM planned to be held Interim Report 1–3/2020 Half-Year Report 1–6/2020 Interim Report 1–9/2020

5/2/2020 25/3/2020 28/4/2020 17/7/2020 21/10/2020





#### **Investor Relations**

Jari Karlson CFO jari.karlson@orion.fi +358 10 426 2883

Tuukka Hirvonen Head of Investor Relations tuukka.Hirvonen@orion.fi +358 10 426 2721

Heidi Ahti Executive Assistant (Investor meeting requests) heidi.ahti@orion.fi +358 10 426 2169

www.orion.fi/EN/Investors twitter.com/OrionCorpIR



