

Disclaimer

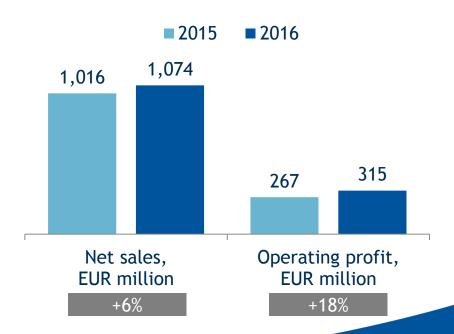
This presentation contains forward-looking statements which involve risks and uncertainty factors. These statements are not based on historical facts but relate to the Company's future activities and performance. They include statements about future strategies and anticipated benefits of these strategies.

These statements are subject to risks and uncertainties. Actual results may differ substantially from those stated in any forward-looking statement. This is due to a number of factors, including the possibility that Orion may decide not to implement these strategies and the possibility that the anticipated benefits of implemented strategies are not achieved. Orion assumes no obligation to update or revise any information included in this presentation.



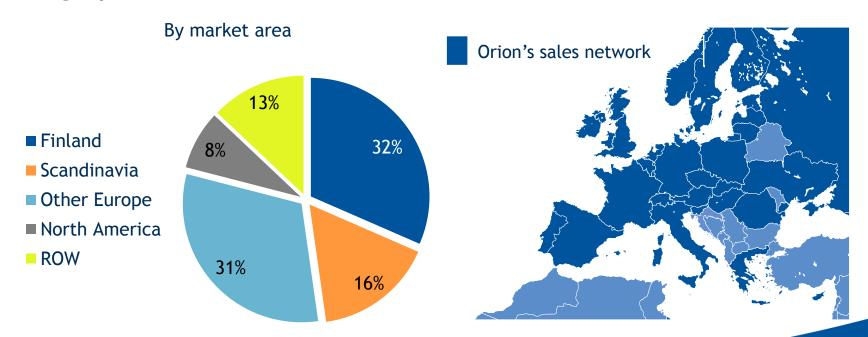
Another strong year for hundred-year-old Orion

- Sales grew in largest business divisions
- Operating profit boosted by EUR 22 million capital gains
- Marketing authorisation for Easyhaler budesonide-formoterol combined formulation in Germany, United Kingdom and France
- Good trial results for Easyhaler salmeterolfluticasone combined formulation
- Board of Directors proposes payment of dividend of EUR 1.35 per share and in addition an extra EUR 0.20 special dividend per share to commemorate Orion's centenary year, in total EUR 1.55 per share.





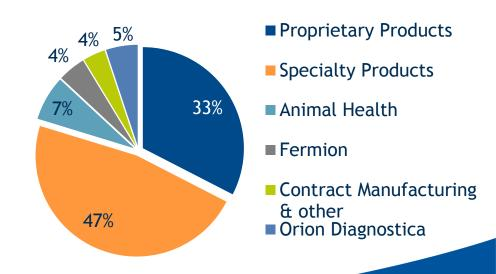
Geographical breakdown of net sales





Breakdown of net sales by business division

	2016	2015	
Specialty Products	508	471	+8%
Proprietary Products	350	323	+9%
Animal Health	77	77	+0%
Fermion	48	53	-10%
Contract Manufacturing & other	39	38	+3%
Orion Diagnostica	55	58	-5%









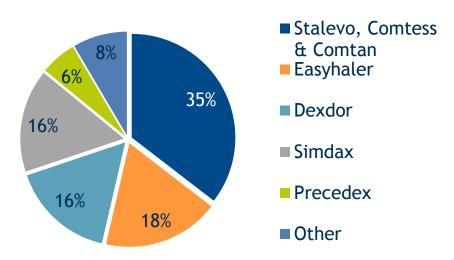
Best-selling pharmaceuticals 2016

	Product			Indication	Net sales EUR million	Change vs. 2015
1.	Stalevo	<u>Comtess</u>	COMTan °	Parkinson's disease	124	-10%
2.	* Easyhale	er®		Asthma, COPD	64	+24%
3.	dexdor			Intensive care sedative	57	+28%
4.	SIMDAX' levesimenden			Acute decompensated heart failure	56	+10%
5.	© Remsima Infliximab			Rheumatoid arthritis, inflammatory bowel diseases	42	+51%
6.	DEXDOMITOR' DOMI	TOR DOMOSEDAN	ANTISEDAN A	Animal sedatives	28	+3%
7.	burana			Inflammatory pain	23	+2%
8.	Precedex® (dexmedetomidine HCl Injection)			Intensive care sedative	20	+10%
9.	Marevan °			Anticoagulant	18	-5%
10.	Atorvastatin Or	ion		Hypercholesterolaemia	18	+18%
	= Products of Proprietary Products business division					

Proprietary Products

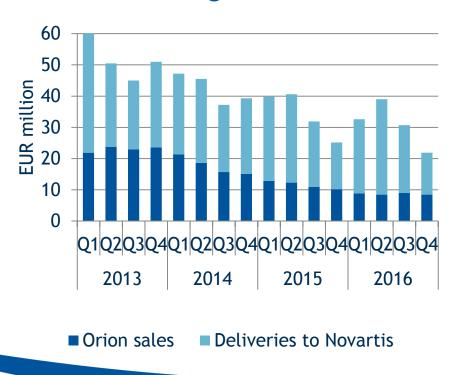
- Decline in sales of Stalevo, Comtess and Comtan slower than expected
- Easyhaler product family, Dexdor and Simdax grew strongly
- Budesonide-formoterol Easyhaler received marketing authorisation in Germany, United Kingdom and France
- Good trial results for Easyhaler salmeterolfluticasone combined formulation

Breakdown of net sales

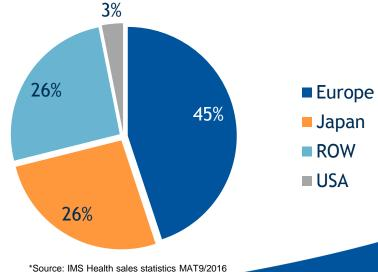




Parkinson's drugs



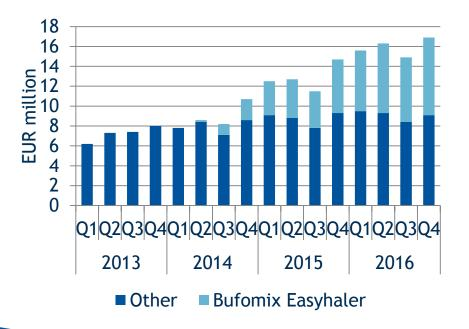
Sales of Orion's branded Parkinson drugs by market area MAT9/2016*







Easyhaler product family



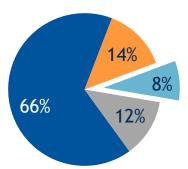
- Total Easyhaler product family sales grew by 24%
- Bufomix Easyhaler sales grew by 68%
- Sales of other products grew by 4%
- Orion and Menarini commenced collaboration in marketing budesonide-formoterol Easyhaler® combined formulation
- Orion and Hikma agreed on marketing of budesonide-formoterol Easyhaler® combined formulation
- Orion is preparing to apply for marketing authorisation for salmeterol-fluticasone combined formulation in Europe



Dexdor intensive care sedative



European sedative market MAT9/2016* Total market value EUR 527 million (+2%)



- Propofol EUR 347 million (+1%)
- Midazolam EUR 71 million (-6%)
- Dexmedetomidine EUR 44 million (+28%)
- Remifentanil EUR 65 million (-0%)

*Source: IMS Health sales statistics MAT9/2016



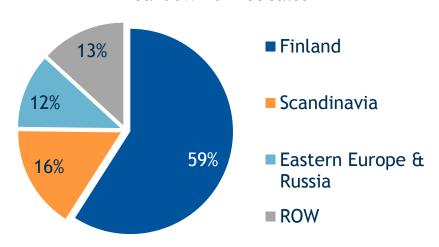
Specialty Products growing in most important markets

Net sales in key markets 2016

	EUR million	vs. 2015
Finland	300	+9%
Scandinavia	82	+10%
Eastern Europe and Russia	59	+11%

 At beginning of current year price band for substitutable prescription drugs in Finland narrowed from EUR 1.50/2.00 to EUR 0.50

Breakdown of net sales

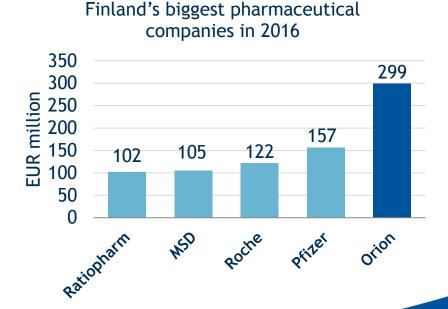




Orion strong in home market Finland

Finnish human pharmaceuticals market 2016

- Wholesale EUR 2,320 million
- Growth of total market +4%
- Orion's market share 13%
- Orion's growth +11%





Key clinical pharmaceutical development projects 1/2

Project	Indication		PHAS	Е	Registration
Easyhaler® budesonide-formoterol	Asthma, COPD	BE	BEq study 1)		Registration ²⁾
Easyhaler® salmeterol-fluticasone	Asthma, COPD	BEq study 1)			
ODM-201 (androgen receptor antagonist) 3)	Prostate cancer (nmCRPC)	1	Ш	Ш	
ODM-201 (androgen receptor antagonist) 3)	Prostate cancer (mHSPC)	-1	Ш	Ш	
Levosimendan 4)	Low Cardiac Output Syndrome	1	Ш	=	
¹⁾ BEq = bioequivalence ²⁾ Germany, UK and France. ³⁾ In collaboration with Bayer ⁴⁾ Partner: Tenax Therapeutics, Inc.		= Phase completed			
			= Phase ongoing		
More info about R&D projects at: http://www.orion.fi/en/rd/orion-rd/pipeline/			= Status changed		



Key clinical pharmaceutical development projects 2/2

Project	Indication	PHASE Registrati		Registration	
ODM-109 (oral levosimendan)	ALS	I			
ORM-12741 (alpha-2c adrenoceptor antagonist) 5)	Alzheimer's disease	- 1	lla		
ODM-104 (more effective COMT inhibitor)	Parkinson's disease	- 1	Ш		
ODM-203 (targeted FGFR+VEGFR inhibitor)	Solid tumours		Ш		
ODM-207 (BET protein inhibitor)	Cancer	- 1			
⁵⁾ In collaboration with Janssen Pharmaceuticals			= Phas	se com	pleted
			= Phas	se ongo	oing
			= Stat	us cha	nged

More info about R&D projects at: http://www.orion.fi/en/rd/orion-rd/pipeline/

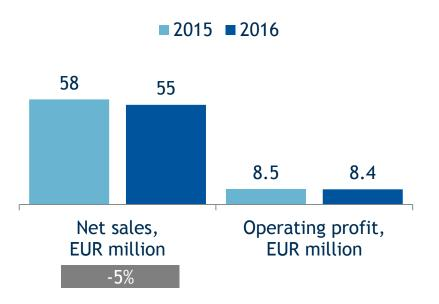






Orion Diagnostica

- QuikRead® tests remained the main product
- Launching of first Orion GenRead® test system products continued
- Product family expanded late in the year with a Campylobacter test









Outlook for 2017

Net sales

Net sales are estimated to be at similar level to 2016 (net sales were EUR 1,074 million in 2016).

Operating profit

Operating profit excluding material capital gains is estimated to be at least EUR 280 million (operating profit excluding capital gains was EUR 293 million in 2016).



Orion's financial objectives





Orion Calendar

Annual General Meeting 2017	Wednesday 22 March 2017
Interim Report January-March 2017	Wednesday 26 April 2017
Half-Year Financial Report January-June 2017	Wednesday 19 July 2017
Interim Report January-September 2017	Thursday 26 October 2017

The Financial Statements and Report by the Board of Directors for 2016 will be published on the Company's website at the latest in week 9/2017.







