


Orion Full Year 2023 Result Presentation

13 February 2024





Disclaimer

This presentation contains forward-looking statements which involve risks and uncertainty factors. These statements are not based on historical facts but relate to the Company's future activities and performance. They include statements about future strategies and anticipated benefits of these strategies.

These statements are subject to risks and uncertainties. Actual results may differ substantially from those stated in any forward-looking statement. This is due to a number of factors, including the possibility that Orion may decide not to implement these strategies and the possibility that the anticipated benefits of implemented strategies are not achieved. Orion assumes no obligation to update or revise any information included in this presentation.

All the figures in this presentation have been rounded, which is why the total sums of individual figures may differ from the total sums shown.



Q4 2023 results

- Net sales growth driven by Nubeqa® and Easyhaler® product portfolio
- Operating profit boosted by EUR 30.7 million positive impact from the transfer of the Orion Pension Fund's B Fund to an external pension insurance company
- Underlying operating profit growth driven by the growth of Nubeqa® royalties

	10-12/ 2023	10-12/ 2022	Change
Net sales, EUR million	321.1	294.5	+9.0%
Operating profit, EUR million	92.9	40.7	>100%
Operating profit margin, %	28.9%	13.8%	
Cash flow from operating activities per share, EUR	0.35	0.04	>100%

3



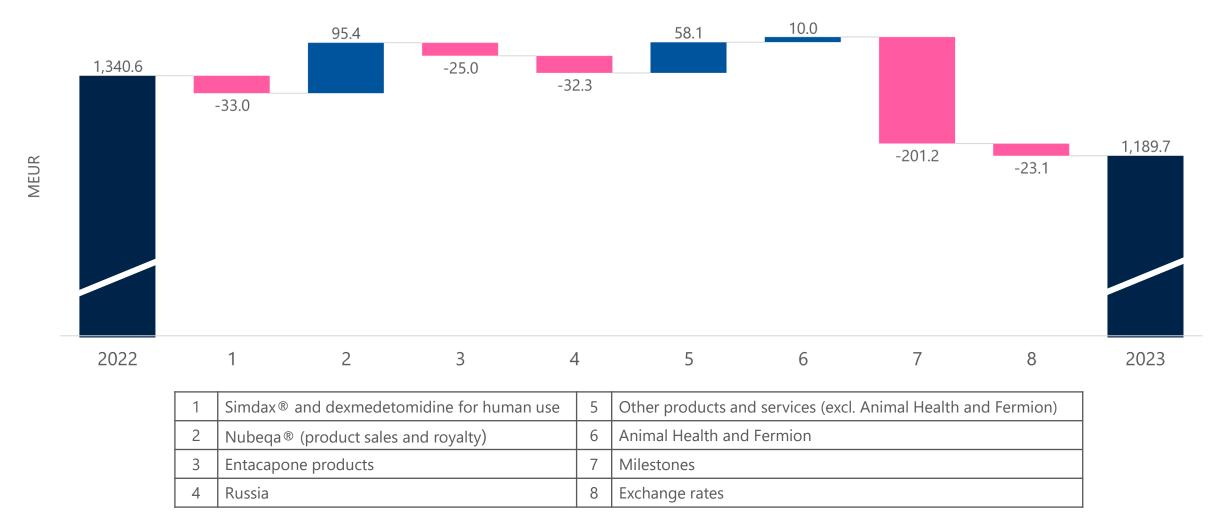
Full-year 2023 results

- Underlying net sales increased by ~7%
 - i.e. without EUR 228 million upfront payment in 2022
- Underlying operating profit increased by ~5%
 - i.e. without EUR 208 million net impact from upfront payment in 2022 and without the positive EUR 30.7 million impact from the transfer of the Orion Pension Fund's B fund in 2023
- Cash flow decreased clearly due to
 - Lower operating profit
 - Increase in Nubeqa® related inventories and receivables
 - Overall increase in inventories
 - Cash flow impact from the transfer of the Orion Pension Fund's B fund only in Q2/2024

	1-12/ 2023	1-12/ 2022	Change
Net sales, EUR million	1,189.7	1,340.6	-11.3%
Operating profit, EUR million	274.9	439.6	-37.5%
Operating profit margin, %	23.1%	32.8%	
Cash flow from operating activities per share, EUR	0.85	3.09	-72.6%
Proposed dividend per share	1.62	1.60	+1.3%

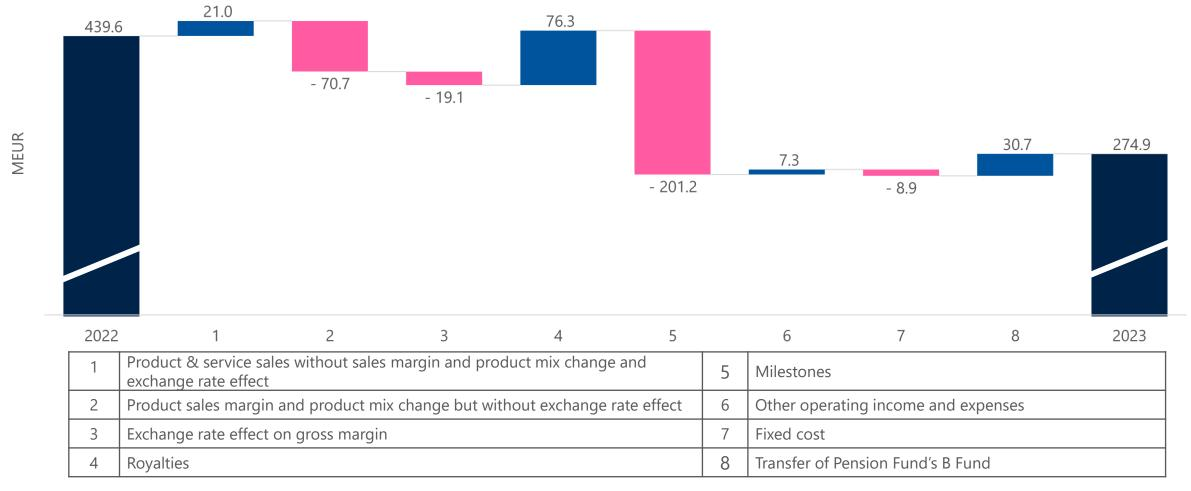


Net sales bridge from FY2022 to FY2023



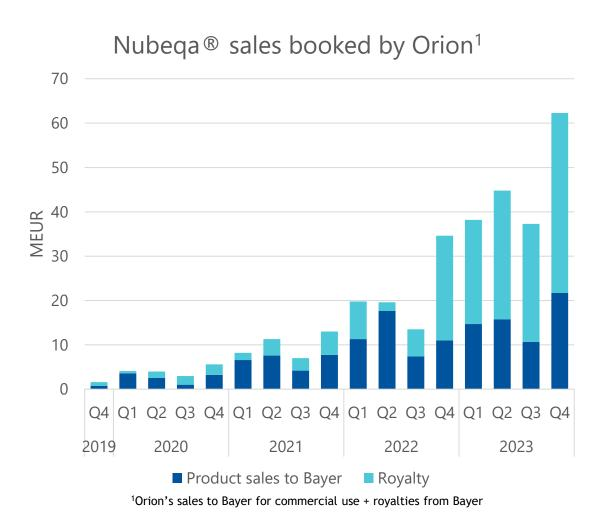


Operating profit bridge from FY2022 to FY2023



Innovative Medicines EUR 235.1 million (-28.6%) – Nubeqa® sales more than doubled in 2023



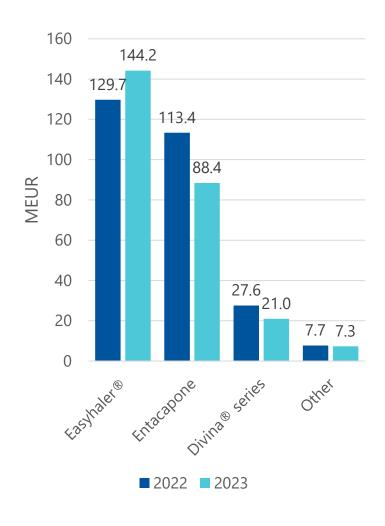


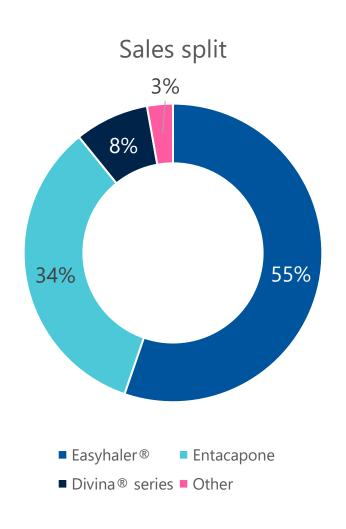
- Decline due to significant EUR 228 million upfront payment recorded in 2022
 - Excluding the upfront payment, net sales more than doubled
 - 2023 sales includes EUR 30 million Nubeqa® sales milestone
- Nubeqa® sales booked by Orion EUR 182.5 million (>100%) in 2023
- Marinus received EU approval for ganaxolone²
 (brand name Ztalmy®) Orion is focusing on making ganaxolone available for patients in Europe and has pricing and reimbursement processes planned or underway in Europe

² oral suspension for the adjunctive treatment of epileptic seizures associated with cyclin-dependent kinase-like 5 (CDKL5) deficiency disorder (CDD) in patients two to 17 years of age. Treatment may be continued in patients 18 years of age and older.



Branded Products EUR 260.9 million (-6.3%)

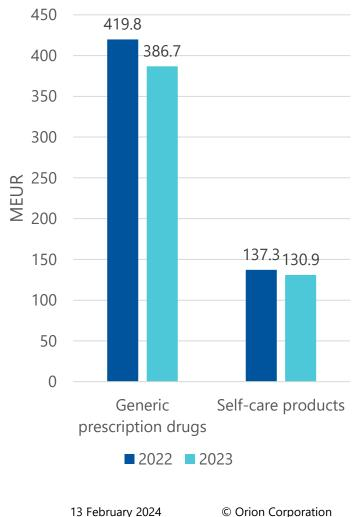




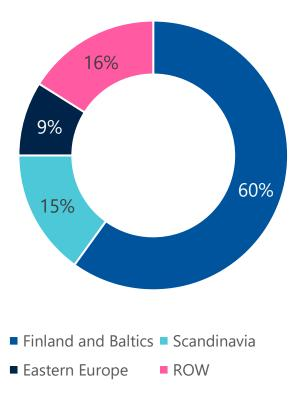
- Easyhaler® product portfolio continued on a solid growth track
- The decline in entacapone products mainly due to lower partner sales
 - De-stocking
 - Increased competition
 - Lower prices
- The decline in Divina® series due to discontinuation of business operations in Russia



Generics and Consumer Health EUR 517.6 million (-7.1%)



Sales split by geographic areas



- Generic competition pressing the prices and sales of Simdax® and dexmedetomidine products for human use
- Discontinuation of business operations in Russia also explains the net sales decline
- Excluding Simdax®, dexmedetomidine products for human use and Russia, net sales development was positive → underlying business was solid
- In Finland, the sales of both generic prescription drugs and self-care products developed well



Animal Health and Fermion





- Animal Health growth (+5%) due to acquisition of animal health company VMD (Inovet) in June 2022
- In H2 Animal Health net sales declined from comparative period due to weakening demand in animal health market and lower partner deliveries

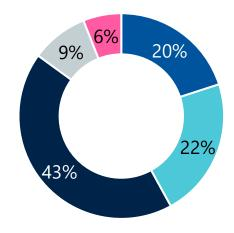
- Sedatives product portfolio
- Other products



TOP 10 products and total sales split by division

	Product or product portfolio		EUR million	vs. 2022
1.	Nubeqa®		182.5	>100%
2.	Easyhaler® product portfolio		144.2	+11.1%
3.	Entacapone products ¹		88.4	-22.0%
4.	Simdax®		25.7	-40.0%
5.	Burana ®		25.1	-6.0%
6.	Dexdomitor®, Domitor®, Domosedan®, Antisedan®		22.8	-37.4%
7.	Dexmedetomidine products for human use ²		21.5	-42.5%
8.	Divina® series		21.0	-24.0%
9.	Trexan®		19.1	+25.4%
10.	Biosimilars		18.2	-10.5%
	Innovative Medicines	Branded Products Animal Health		
	Generics and Consumer Health	¹ Stalevo®, Comtess®, Comtan® and other entacapone products ² Dexdor®, Precedex® and other dexmedetomidine products		

Sales split in 2023



- Innovative Medicines
- Branded Products
- Generics and Consumer Health
- Animal Health
- Fermion



Key clinical development pipeline

Project/compound	Indication	PHASE I	PHASE II	PHASE III	REGISTRATION
ARANOTE / darolutamide ¹	Prostate cancer (mHSPC)			Ongoing	
ARASTEP / darolutamide ¹	Prostate cancer (BCR)			Ongoing	
OMAHA1 / ODM-208 (MK-5684-003) ²	Prostate cancer (mCRPC)			Initiated	
OMAHA2a / ODM-208 (MK-5684-004) ²	Prostate cancer (mCRPC)			Initiated	
CYPIDES / ODM-208 ²	Prostate cancer (mCRPC)		Ongoing		
ODM-105 / tasipimidine	Insomnia		Phase Ila Ongoing		
ODM-111 (NaV 1.8 blocker)	Pain	Ongoing			
ODM-212 (TEAD inhibitor)	Solid tumours	Ongoing			

Oncology

Pain / neurology

Changes vs. Q3'2023:

- OMAHA1 / ODM-208 (MK-5684-003) phase III initiated
- OMAHA2a / ODM-208 (MK-5684-004) phase III initiated

¹ In collaboration with Bayer

² In collaboration with MSD

Orion's Sustainability Agenda and indicators 2023





Patient safety as a top priority



Active work for a better environment



Care for well-being professionals



Ethics at the core of our business













Customer complaints (pharmaceuticals)

Ppm¹ (60)

GxP² audits by Orion

248 (281)

Greenhouse gas

emissions (scope 1&2)

13,940

tCO2e (15,896)

Energy savings

(MWh)

11,459

(858)

Injury rate

4.8

LTIF 1 (3.7)

Code of Conduct training, no. of participants

(682)

¹Ppm = parts per million packages sold, ²GxP = Good Practices,



New members in Orion Executive Management Board



Julia Macharey started as SVP People & Culture on 1 February 2024

René Lindell appointed CFO of Orion as of 1 May 2024







Basis for the outlook – key contributors

Net sales EUR 1,340–1,410 million

↑ Innovative Medicines

- 1 Nubeqa® sales booked by Orion
- 1 Assumed EUR 70 million Nubeqa® milestone

Branded Products

- 1 Easyhaler® product portfolio
- Entacapone products

Generics and Consumer Health

- Simdax® and dexmedetomidine products
- Rest of the portfolio


↑ Animal Health

Operating profit EUR 270–310 million

- Expected growth driven by Nubeqa® royalties and assumed EUR 70 million Nubeqa® milestone
 - Difficult to predict the exact level of royalties for a strongly growing product
 - Also timing of Nubeqa® product deliveries having an impact
- R&D expenses anticipated to increase significantly
 - In line with Orion's growth strategy
- Sales and marketing expenses expected to increase
 - In line with Orion's growth strategy



Strategy and financial targets



Building well-being



Inspired by our Nordic heritage, we strive to empower people around the world to live their lives to the fullest – today and tomorrow.



portfolio





Develop growth enablers





The dream of a truly global Finnish pharma company has existed for a long time – why now?

Promising projections for the coming decade:

The stellar success of Nubeqa®, Easyhaler®, and generics means we can invest in growth and innovation.

R&D capabilities and quality have been validated.

We have excelled in the development of new molecules and possess a robust data-driven research pipeline.

All of our business areas

have demonstrated resilience by establishing growth platforms, even during challenging times.

2030s

We are in excellent shape to drive the next decade of innovation.



Building well-being

Inspired by our Nordic heritage, we strive to empower people around the world to live their lives to the fullest – today and tomorrow.

Build a customerdriven portfolio:

- Innovative Medicines for Oncology and Pain
- Brand products for Respiratory, Central Nervous System, and Women's Health
- Complementing strong generic portfolio with complex and value-add generics, and consumer health products with value proposition
- Portfolio for companion and livestock animals

Expand to new geographies and strengthen global partnerships:

- Strengthen European market position
- Strengthen and expand APAC presence, including Japan
- Establish presence in USA step by step

Develop growth enablers:

20

- Competences and Culture
- Safety and Sustainability
- Global commercialisation capabilities
- Data driven execution excellence
- Master End-to-End value chain





Our growth will come in three phases

STRENGTHEN & EXPAND

Strengthen European & APAC market position

BUILD & INVEST

Build and invest into global commercial assets and capabilities

ACCELERATE

Grow & maximise value of global assets

SHORT TERMEurope, APAC, Japan

MID-TERM + USA

LONG TERMGlobal

Inspired by our Nordic heritage, we strive to empower people around the world to live their lives to the fullest – today and tomorrow.

Growth Enablers



Financial objectives

Strategy period 2024–2028

Net sales

CAGR ≥8%

Operating profit

To grow faster than net sales

Equity ratio

≥50%

ROE

≥25%

Dividend

Annually increasing dividend – payout ratio 50%–100%



Capital allocation focus



Internal R&D pipeline



Dividends



In-licensing /
acquiring
commercial
assets



In-licensing / acquiring R&D assets



Focused
M&As to gain
strategic
competences

Lower

Higher



Building well-being

We draw on our century-long experience in healthcare while keeping our sights firmly set on future innovations to support you every step of your way.

Our novel therapies help change the lives of patients across the globe. We serve societies in sustaining health systems with a diverse portfolio of cost-effective and value-adding drugs. Our veterinary products enable pet owners and farmers to care for their animals.





Upcoming events

AGM 2024 planned to be held on Interim Report 1–3/2024 Half-Year Financial Report 1–6/2024 Interim Report 1–9/2024 20/3/2024 25/4//2024 8/8/2024 29/10/2024

